## **ALEXIS**

#### DESIGNER COLLECTION

# HS

#### **PVC SYSTEMS INCLUDE:**

- 8 Fully directional adjustable PVC jets
- Anti-vortex safety suction
- Color matched system trim
- HydroOzone ozone sanitation system
- Rigid PVC piping
- Self draining pump and system
- Soft Touch electronic on/off control with 30-minute integral times
- 2.25 HP single speed pump
- Cable waste and overflow







Linear Integral Waste and Overflow



OPTIONS: (MORE INFORMATION AVAILABLE ON OUR WEBSITE)

- Additional Jets
  - Directional or Swirling
- Back Masseuse Systems
- Chromatherapy-LED Lighting System
- Custom Jet and Pump Location
- Electronic Low Water Protection
- Extra High Density
- Grab Bars
  - Standard or Universal
- Hydro Coat
- Hydro Express Quick Ship
- Hydro Fusion

- Hydro Indulge
- HydrOzone UV System
- In-line Heater
- Integral Waste and Overflow
  - Round or Linear
- Jumbo Jets
  - Directional or Rotating
- Micro Mount
- Micro Therapy Jets
- Neck Masseuse Pillow
- Skirt (1-4 sided)
- Tile Flanges

#### STANDARD ELECTRICAL REQUIREMENTS:

- Whirlpool System I One 20 Amp Dedicated Circuit
- Thermal Air System I One 15 Amp Dedicated Circuit
- Combo System I One 15 Amp Dedicated Circuit and One 20 Amp Dedicated Circuit
- Indulge System | One 15 Amp Dedicated Circuit
- Hydro Fusion (600 or 1500 Watts) | One 15 Amp Dedicated Circuit
- Inline Heater (600 or 1500 Watts) | One 15 Amp Dedicated Circuit

\*All electrical components come standard at 115 volts\*

\*All electrical circuits must be GFCI protected\*



### **ALEXIS** DESIGNER COLLECTION



#### As Shown:

Whirlpool option with standard jet location

#### FEATURES SHOWN:

- Jets
- Overflow location

#### ALSO AVAILABLE:

- Soaking tub only
- Whirlpool
- Thermal Air
- Combo

#### SIZE:

60.48.20

#### WATER CAPACITY:

65 Gallons

#### WEIGHT:

85 - 125 Pounds depending on system

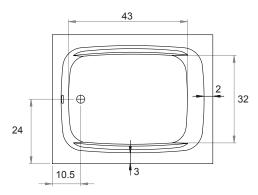
#### DROP-IN CUTOUT INSTALL DIMENSIONS:

- (L)ength 58"
- (W)idth 46"
- Finished Height 19-1/4"



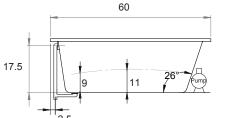
#### ACRYLIC TUB

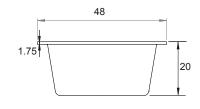
- Acrylic models finished in 1/8" thick layer of deep lustrous acrylic
- Extra thick reinforced fiberglass
- Pre-wired pump on pump platform (standard pump location only)
- Integral E-Z level platform facilitates installation
- Micro mount reduces lip height by approximately 3/8" to 5/8"
- Micro mount requires increase in framing height by approximately 1-1/4"



#### **Optional Equipment Dimensions**

- Whirlpool Pump: 12"(H) x 16"(L) Thermal Air Blower: 5"(H) x 11"(L)
- Hydro Fusion: 7"(H) x 15.5"(L) Hydro Indulge: 11"(H) x 19"(L)





#### CODES AND COMPLIANCES

Massachusetts code File no: P1-0614-491









