

# HYDRO SYSTEMS

Family Owned And Operated Since 1978



If you dream it, we can build it.

# HYDRO SYSTEMS

Family Owned And Operated Since 1978

# TABLE OF CONTENTS

## HYDRO SYSTEMS INC.

#### **ABOUT**

- 7 Standard of Excellence
- 9 A Green Company

#### TUB COLLECTIONS

- 11 Freestanding Collections
- 19 Designer Collection Rectangle | Oval | Corner
- 47 Studio Collection
- 53 Tub By Size
- 55 Tub Reference Guide
- 57 Designer Collection Specifications

#### SHOWERS

- 61 Shower Pans
- 65 Lifestyle Collection

#### SPECIALTY

- 71 Walk In Tub
- 72 Pet Spa
- 72 Tower
- 73 Laundry Sink
- 74 Sinks



FEATURES & ACCESSORIES

- 70 T I Cl.
- 79 Tub Skirts
- 81 Tub Options
- 83 Indulge
- 84 HydrOzone
- 85 Hydro Thermal Therapy
- 86 Personal Masseuse
- 87 Chromatherapy
- 88 Hydro Fusion

#### ARTICLES

- 71 The Best Value For Your Home
- 93 Spa Experience
- 94 Which Therapy is Right For You
- 95 Custom Shower or Therapy Tub
- 97 How Much Tub Can You Afford

#### THE BEST WARRANTY IN THE BUSINESS

To prove our commitment and ensure your continued satisfaction with your bathtub, we back our product with the best warranty in the business: our 99/9 warranty. This limited warranty covers aspects of the tub for 99 years and aspects of the parts for 9 years. We proudly back up our high quality products with a high quality warranty. For more details, visit our website: www.hydrosystem.com





# ABOUT HYDRO SYSTEMS INC HS



## CONTINUING A

# STANDARD OF EXCELLENCE

#### SERVICE & SUPPORT

Hydro Systems, Inc., founded in 1978, is based on the principle of providing high-quality whirlpool bathtubs at affordable prices. Our customer service and support is not an afterthought, but a way of life. Integrity and quality are built into each one of our bath systems as a foundation for long lasting products and customer satisfaction.

#### QUALITY & CHOICE

Hydro Systems manufactures a full line of high quality bathtubs and accessories to suit the needs of all our customers. With our four unique and distinct product categories, Designer, Studio, Shower Pan and Lifestyle Series, we strive to provide the choices our customers deserve. From our factory in California we manufacture hundreds of bathing product options. As a result, we're sure you'll find a product designed to meet your unique requirements.

#### ATTENTION TO DETAIL

At Hydro Systems, we take pride in using only components made in North America that meet our exacting standards in material and craftsmanship. We work hard at shopping for value so that you can be guaranteed a top-quality product at the best possible price. We pay close attention to detail, because detail makes the difference in producing a product that you'll be satisfied with for years to come.

#### CUSTOMER SERVICE

To further your satisfaction, Customer Service is the cornerstone of our business. From the first product inquiry, to placing an order, to receiving a shipment, your satisfaction is our number one priority. Our Service Department is experienced at handling even the most unique situation quickly and effectively. Rest assured, we stand behind our products with our exclusive Hydro Systems Warranty.

#### COMMITMENT

Not only are we committed to our customers, but we are also committed to the world we live in. "Green" may be a new catch phrase to some, but it is business as usual to us. This dedication covers not only our manufacturing practices but also our product line. We look forward to helping you find the right solution that brings you years of relaxation and enjoyment. We have made the following information as accurate and factual as possible. We reserve the right to make changes at any time without notice to pricing, colors, specifications, materials and availability. We update our literature periodically, so please check with your Hydro Systems dealer or your local sales representative for complete sales information.











TUB COLLECTIONS SPECIALTY **ABOUT** SHOWERS ARTICLES

# A Green Company

# GREEN IS CLEAN (AND ALWAYS HAS BEEN)!

"Green", "ECO friendly" and other such slogans, tied to a logo with a leaf or other print in a green color, are the latest in politically correct marketing. Just as "Y2K compatible" was big at the turn of the millennium, any opportunity for a company to jump on board with the latest and greatest catch phrase or marketing trend is embellished.

At Hydro Systems, today's environment and tomorrow's future are not catch phrases or marketing opportunities, but rather commitments and part of a corporate governance that has been promoted and advanced over the past 30 years.

"We were doing what's right for the environment years before it was in the mainstream. It is second nature to Hydro Systems" says Scott Steinhardt, President of Hydro Systems. "Whereas I applaud the fact that it is now 'politically correct' to take care of the environment and do what is right, we have been doing it for years and not for the accolades. We do it because it is right and makes sense." Hydro Systems core operations include the following aspects:

#### VOLUNTARY CORRUGATED & PALLET RECYCLING

This has been an ongoing program for years with local vendors. This reuses the products, where applicable, as well as eliminating any landfill usage or secondary recycling efforts.

#### BY-PRODUCT MATERIAL RECYCLING

Whenever possible, any by product from the manufacturing process is collected and

recycled when appropriate to do so. Aggressive positioning in the past has helped to create many of the current recycling programs available today.

#### 10,000 SQUARE FOOT ENVIRONMENTAL FACILITY

Hydro Systems FRP (fiberglass reinforced polymer) department is contained within a 100% climate and environmentally controlled facility. All air in the department is filtered and run through a state-of-the-art containment and regeneration system that captures and catalyzes any VOCs or airborne particles. Operating at a 97% or greater efficiency (whereas the stringent standard only calls for an 85% efficiency), Hydro Systems environmental system is one of, if not the best, in the world.

#### ROOF MOUNTED SOLAR PANELS

Hydro Systems roof mounted solar grid collects enough of the sun's rays to offset all of the power required to manufacture all of its products. For all intents and purposes, Hydro Systems is off the grid! A solar project the size of the configuration of Hydro Systems' requires a tremendous commitment of capital funds and may not make sense from an accounting or financial "return on investment" time frame. As it is clearly evident, Hydro Systems' commitment to the environment goes farther and deeper than profits and return on investment: it is an investment in the future of our community and the return on such an endeavor is not measured in dollars: it is measured in sense!

#### INNOVATIVE MANUFACTURING SOLUTIONS

Hydro Systems utilizes the industry's most advanced air filtration system. This has been proven to eliminate 99% of our emissions before it is discharged into the atmosphere. Not only do we look out for our customers, but we look out for our neighbors as well.

#### USING NATURE'S CLEANING SYSTEM

Every Designer tub comes standard with HydrOzone, which not only provides a bathing experience like bathing in bottled water, but also eliminates the need for many cleaning

chemicals, keeping such elements out of the waste water supply.

#### MINIMIZING OUR FOOTPRINT

For years we have participated in voluntary community recycling programs and make every effort to reduce our carbon footprint.





HYDROZONE



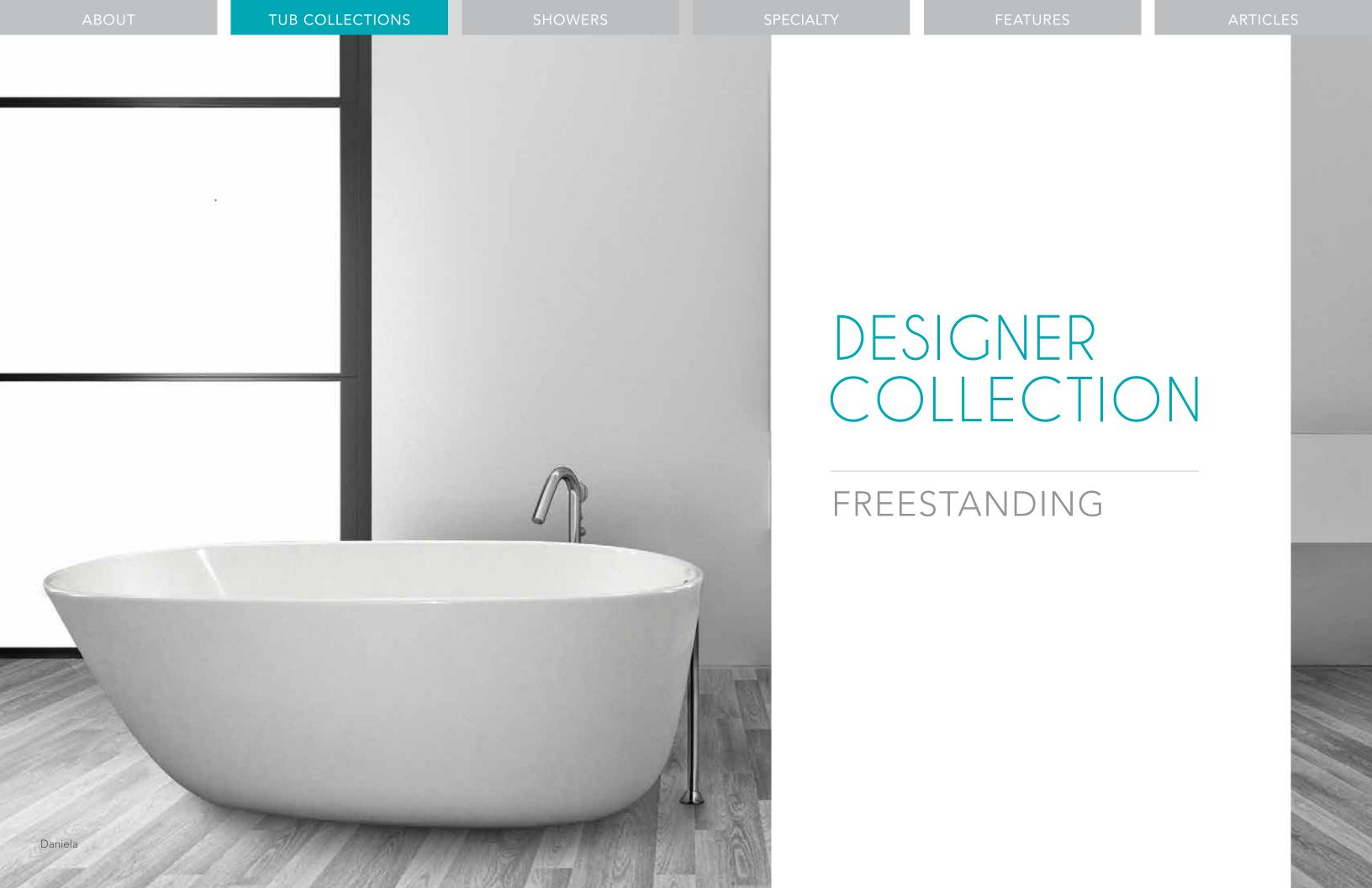
Hydro Systems power monitoring Kiosk, located in the lobby provides real time and accumulated data regarding current weather conditions and energy production.



Aerial photo of Hydro Systems facility and it's 450 kW solar grid. The grid captures and converts enough energy to sustain the entire operation.







TUB COLLECTIONS

#### **DESIGNER COLLECTION: FREESTANDING**











# ANDREA

72"L x 38"W x 24"D | 90 Gallons AVAILABLE AS: Soaking Tub Only 💍 Made of composite materials. See page 77.



# **ANNETTE**

65"L x 36"W x 20"D | 75 Gallons | Sloped Deck 65"L x 36"W x 18"D | 75 Gallons | Flat Deck AVAILABLE AS: Soaking Tub Only 💍 Made of composite materials. See page 77.



# CASEY

60"L x 38"W x 19"D | 50 Gallons 66"L x 38"W x 19"D | 55 Gallons AS SHOWN: Soaker Tub Only ALSO AVAILABLE: 💍 🚻



# CHEYENNE

66"L x 36"W x 20"D | 75 Gallons 72"L x 36"W x 20"D | 80 Gallons AS SHOWN: Soaker Tub Only ALSO AVAILABLE: 💍 🚻









# CHLOE

70"L x 40"W x 27"D | 110 Gallons AS SHOWN: Soaker Tub Only ALSO AVAILABLE: 💍 🚻



# DANIELA

58"L x 30"W x 20"D | 75 Gallons AVAILABLE AS: Soaking Tub Only 💍 Made of composite materials. See page 77.

#### **DESIGNER COLLECTION: FREESTANDING**







# ELIZABETH



# ESTEE

66"L x 32"W x 24"D | 85 Gallons
72"L x 36"W x 24"D | 92 Gallons
AS SHOWN: Soaker Tub Only
ALSO AVAILABLE: ♦ ₩



# **JACQUELINE**

Soaking Tub Whirlpool M Thermal Air Combo



# KELLIE



## LAUREN



## LEXIE

66"L x 36"W x 20"D | 75 Gallons (Hidden End Drain)

#### **DESIGNER COLLECTION:** FREESTANDING





# LUCY

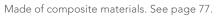
NOTE: Most drop in rectangular tubs can be converted into a freestanding tub by adding a 4 sided skirt. Please contact Hydro Systems with questions and/or see the Designer Collection Specifications, on pages 54 - 57, to see if this option is available.



18



#### MITRA





# NINA



# SOPHIA

70"L x 40"W x 26"D | 110 Gallons
AS SHOWN: Soaker Tub Only
ALSO AVAILABLE: ♦ ₩



RECTANGLE



#### **DESIGNER COLLECTION: RECTANGLE**



#### ALEXIS

60"L x 48"W x 20"D | 65 Gallons

AS SHOWN: Whirlpool option w/ standard jets

ALSO AVAILABLE: 6 😂 🚻 😃



#### ANGEL

66"L x 42"W x 22"D | 85 Gallons 72"L x 42"W x 22"D | 95 Gallons

AS SHOWN: Whirlpool option w/ standard jets

ALSO AVAILABLE: 💍 🥯 🚻 😃



#### ANGEL-End Drain

72"L x 42"W x 22"D | 95 Gallons

AS SHOWN: Whirlpool option w/ standard jets

ALSO AVAILABLE: 👌 🧼 🚻 😃



#### ASHLEY

72"L x 48"W x 20"D | 90 Gallons

AS SHOWN: Whirlpool option w/ standard jets

ALSO AVAILABLE: 👌 🥯 🚻 😃



#### ATLANDIA

74"L x 48"W x 21"D | 95 Gallons

AS SHOWN: Whirlpool option w/ standard jets

ALSO AVAILABLE: 🐧 🥯 🚻 😃



#### CARIBE

72"L x 36"W x 19"D | 60 Gallons

AS SHOWN: Whirlpool option w/ standard jets

ALSO AVAILABLE: 👌 🧼 🚻 😃



## CASSI

60"L x 42"W x 24"D | 90 Gallons

AS SHOWN: Whirlpool option w/ standard jets

ALSO AVAILABLE: 👌 🥯 🚻 😃



## CHARLOTTE

72"L x 36"W x 19"D | 80 Gallons

AS SHOWN: Whirlpool option w/ standard jets

ALSO AVAILABLE: 👌 🍛 🚻 😃

TUB COLLECTIONS

#### DESIGNER COLLECTION: RECTANGLE



#### DANIKA

73"L x 41"W x 21"D | 95 Gallons

AS SHOWN: Whirlpool option w/ standard jets

ALSO AVAILABLE: 👌 🥯 🚻 😃



#### DEBRA

72"L x 42"W x 21"D | 95 Gallons

AS SHOWN: Whirlpool option w/ standard jets

ALSO AVAILABLE: 👌 🥯 🚻 😃



# DUO



60"L x 48"W x 18"D | 65 Gallons

66"L x 42"W x 19"D | 70 Gallons

66"L x 48"W x 19"D | 80 Gallons

72"L x 48"W x 19"D | 95 Gallons

AS SHOWN: Whirlpool Option W/ Standard Jets

ALSO AVAILABLE: 👌 🧼 🚻 😃





#### EILEEN

74"L x 38"W x 19"D | 95 Gallons

86"L x 50"W x 19"D | 110 Gallons

AS SHOWN: Whirlpool option w/ standard jets

ALSO AVAILABLE: 🐧 🥯 🗎 😃



#### **EMMA**

66"L x 42"W x 22"D | 85 Gallons

AS SHOWN: Whirlpool option w/ standard jets

ALSO AVAILABLE: 👌 🥯 🚻 😃



# ENTRÉ

60"L x 32"W x 18"D | 45 Gallons

66"L x 32"W x 18"D | 50 Gallons

AS SHOWN: Whirlpool option w/ standard jets

ALSO AVAILABLE: 👌 🥯 🚻 😃





60"L x 42"W x 21"D | 80 Gallons

72"L x 42"W x 21"D | 85 Gallons

AS SHOWN: Whirlpool option w/ standard jets

24

ALSO AVAILABLE: 👌 🧼 🚻 😃



#### DESIGNER COLLECTION: RECTANGLE





#### FANTASY

60"L x 42"W x 21"D | 70 Gallons 72"L x 42"W x 21"D | 75 Gallons

AS SHOWN: Whirlpool option w/ standard jets

ALSO AVAILABLE: 👌 🥯 🚻 😃





# FUJI

40"L x 40"W x 32"D | 75 Gallons
60"L x 40"W x 26"D | 85 Gallons
60"L x 40"W x 32"D | 105 Gallons
AS SHOWN: Whirlpool option w/ standard jets

ALSO AVAILABLE: 👌 🥯 🚻 😃



# ISABELLA

60"L x 36"W x 19"D | 50 Gallons 66"L x 36"W x 19"D | 60 Gallons 72"L x 36"W x 19"D | 70 Gallons

AS SHOWN: Whirlpool option w/ standard jets

ALSO AVAILABLE: 👌 🥯 🚻 😃



#### **JENNIFER**

72"L x 48"W x 25"D | 90 Gallons

AS SHOWN: Whirlpool option w/ standard jets

ALSO AVAILABLE: 👌 🥯 🚻 👛







60"L x 48"W x 21"D | No spout | 65 Gallons

Fantasy

72"L x 48"W x 21"D | 75 Gallons

Molded spout is standard on this tub

AS SHOWN: Whirlpool option w/ standard jets

ALSO AVAILABLE: 👌 🥯 🚻 😃



#### KAYLA

74"L x 42"W x 22"D | 95 Gallons

AS SHOWN: Whirlpool option w/ standard jets

ALSO AVAILABLE: 👌 🥯 🚻 😃

TUB COLLECTIONS ARTICLES

#### **DESIGNER COLLECTION: RECTANGLE**



#### KIRA

60"L x 32"W x 20"D | 60 Gallons 72"L x 32"W x 20"D | 70 Gallons

AS SHOWN: Whirlpool option w/ standard jets

ALSO AVAILABLE: 👌 🧼 🚻 😃



## LACEY

60"L x 30"W x 17"D | 60 Gallons 60"L x 30"W x 20"D | 60 Gallons 60"L x 32"W x 20"D | 62 Gallons 60"L x 36"W x 20"D | 65 Gallons 63"L x 28"W x 20"D | 60 Gallons 66"L x 30"W x 20"D | 68 Gallons 66"L x 32"W x 20"D | 70 Gallons 66"L x 36"W x 20"D | 75 Gallons 72"L x 32"W x 20"D | 85 Gallons 72"L x 36"W x 20"D | 90 Gallons 72"L x 40"W x 20"D | 95 Gallons AS SHOWN: Whirlpool option w/ standard jets



## LARGO

82"L x 64"W x 19"D | 110 Gallons

ALSO AVAILABLE: 👌 🧼 🚻 😃

AS SHOWN: Whirlpool option w/ standard jets

ALSO AVAILABLE: 👌 🥯 🚻 😃











#### MAKYLA

75"L x 48"W x 21"D | 95 Gallons

AS SHOWN: Whirlpool option w/ standard jets & standard back masseuse system

ALSO AVAILABLE: 👌 🥯 🚻 😃



#### MARLIE

60"L x 30"W x 20"D | 60 Gallons 60"L x 32"W x 20"D | 62 Gallons 60"L x 36"W x 20"D | 65 Gallons 66"L x 32"W x 20"D | 70 Gallons 66"L x 36"W x 20"D | 75 Gallons

AS SHOWN: Whirlpool option w/ standard jets

ALSO AVAILABLE: 👌 🍛 🚻 😃



#### DESIGNER COLLECTION: RECTANGLE



## MELISSA

66"L x 36"W x 20"D | 75 Gallons 72"L x 36"W x 20"D | 85 Gallons

AS SHOWN: Whirlpool option w/ standard jets

ALSO AVAILABLE: 👌 🥯 🚻 😃



# MONTEREY

60"L x 42"W x 24"D | 85 Gallons 72"L x 42"W x 24"D | 90 Gallons

AS SHOWN: Whirlpool option w/ standard jets

ALSO AVAILABLE: 6 🐸 🚻 😃









78"L x 44"W x 22"D | 110 Gallons

AS SHOWN: Whirlpool option w/ standard jets

ALSO AVAILABLE: 👌 🥯 🚻 😃



## OVATION

60"L x 42"W x 20"D | 45 Gallons

66"L x 42"W x 21"D | 60 Gallons

72"L x 42"W x 21"D | 70 Gallons

84"L x 42"W x 21"D | 80 Gallons | Center drain

AS SHOWN: Whirlpool option w/ standard jets

ALSO AVAILABLE: 👌 🥯 🚻 😃

\*Center Drain, not pictured

#### DESIGNER COLLECTION: RECTANGLE





## PENTHOUSE

72"L x 60"W x 20"D | 95 Gallons

AS SHOWN: Whirlpool option w/ standard jets

ALSO AVAILABLE: 👌 🥯 🚻 😃



#### PREMIER

72"L x 36"W x 20"D | 60 Gallons 74"L x 42"W x 20"D | 80 Gallons 75"L x 47"W x 20"D | 95 Gallons

AS SHOWN: Whirlpool option w/ standard jets

ALSO AVAILABLE: 👌 🧼 🚻 😃





## RACHAEL

66"L x 36"W x 20"D | 80 Gallons 72"L x 36"W x 20"D | 90 Gallons

AS SHOWN: Whirlpool option w/ standard jets

ALSO AVAILABLE: 👌 🍛 🚻 😃



## REGAL

71"L x 34"W x 19"D | 65 Gallons 70"L x 43"W x 19"D | 80 Gallons

AS SHOWN: Whirlpool option w/ standard jets

ALSO AVAILABLE: 👌 🧼 🎹 😃



## ROSEMARIE

60"L x 32"W x 18"D | 55 Gallons

AS SHOWN: Whirlpool option w/ standard jets

ALSO AVAILABLE: 👌 🧼 🚻 😃



# SOLITUDE

60"L x 30"W x 20"D | 50 Gallons

AS SHOWN: Whirlpool option w/ standard jets

ALSO AVAILABLE: 👌 🍛 🚻 😃

#### DESIGNER COLLECTION: RECTANGLE



## SOLO

54"L x 30"W x 19"D | 40 Gallons

60"L x 32"W x 19"D | 45 Gallons

60"L x 36"W x 19"D | 50 Gallons

66"L x 34"W x 19"D | 55 Gallons

72"L x 36"W x 19"D | 60 Gallons

AS SHOWN: Whirlpool option w/ standard jets

ALSO AVAILABLE: 👌 🥯 🚻 😃







## SYDNEY

60"L x 30"W x 17"D | 60 Gallons

60"L x 30"W x 20"D | 60 Gallons

60"L x 32"W x 20"D | 63 Gallons

60"L x 34"W x 20"D | 66 Gallons

66"L x 32"W x 20"D | 66 Gallons

72"L x 32"W x 20"D | 75 Gallons

72"L x 36"W x 20"D | 85 Gallons

72"L x 40"W x 20"D | 90 Gallons

AS SHOWN: Whirlpool option w/ standard jets

Standard with seamless integral skirt & 3-sided flange

ALSO AVAILABLE: 👌 🥯 🚻 😃



# **VERSAILLES**

66"L x 36"W x 20"D | 75 Gallons

72"L x 36"W x 20"D | 80 Gallons

72"L x 42"W x 20"D | 85 Gallons

AS SHOWN: Whirlpool option w/ standard jets

ALSO AVAILABLE: 🐧 🥯 🚻 😃




#### VICTORIA

73"L x 48"W x 24"D | 105 Gallons

AS SHOWN: Whirlpool option w/ standard jets

ALSO AVAILABLE: 👌 🥯 🚻 😃



# DESIGNER COLLECTION

OVAL

#### **DESIGNER COLLECTION: OVAL**



#### AIMEE

72"L x 36"W x 24"D | 95 Gallons

AS SHOWN: Whirlpool option w/ standard jets

ALSO AVAILABLE: 👌 🥯 🚻 😃



#### ELLE

66"L x 32"W x 19"D | 85 Gallons 72"L x 36"W x 19"D | 92 Gallons

AS SHOWN: Whirlpool option w/ standard jets

ALSO AVAILABLE: 👌 🥯 🚻 😃



## ALYSSA

66"L x 42"W x 20"D | 80 Gallons 78"L x 48"W x 20"D | 95 Gallons

AS SHOWN: Whirlpool option w/ standard jets

ALSO AVAILABLE: 👌 🥯 🚻 😃



## GALAXIE

60"L x 38"W x 19"D | 50 Gallons

66"L x 38"W x 19"D | 55 Gallons

66"L x 42"W x 19"D | 60 Gallons

66"L x 44"W x 19"D | 65 Gallons

74"L x 44"W x 19"D | 80 Gallons

AS SHOWN: Whirlpool option w/ standard jets

ALSO AVAILABLE: 👌 🧼 🚻 😃



# CARLI

60"L x 36"W x 19"D | 45 Gallons

AS SHOWN: Whirlpool option w/ standard jets

ALSO AVAILABLE: 👌 🥯 🚻 😃





#### DEANNA

60"L x 36"W x 22"D | 40 Gallons

60"L x 40"W x 22"D | 45 Gallons

AS SHOWN: Whirlpool option w/ standard jets

ALSO AVAILABLE: 💍 🥯 🚻 😃



#### **DESIGNER COLLECTION: OVAL**





## KIMBERLY

66"L x 40"W x 24"D | 80 Gallons 72"L x 40"W x 24"D | 90 Gallons

AS SHOWN: Whirlpool option w/ standard jets

ALSO AVAILABLE: 👌 🧼 🚻 😃







66"L x 42"W x 23"D | 95 Gallons

AS SHOWN: Whirlpool option w/ standard jets

ALSO AVAILABLE: 👌 🥯 🚻 😃



LORRAINE I, II, III, IV

60"L x 42"W x 22"D | 70 Gallons 74"L x 44"W x 22"D | 90 Gallons

AS SHOWN: Whirlpool option w/ standard jets

ALSO AVAILABLE: 👌 🥯 🚻 😃



MALIA

60"L x 32"W x 21"D | 60 Gallons

60"L x 42"W x 21"D | 70 Gallons

AS SHOWN: Whirlpool option w/ standard jets

ALSO AVAILABLE: 👌 🧼 🚻 😃

 $\frac{1}{4}$ 

ABOUT TUB COLLECTIONS SHOWERS FEATURES ARTICLES

#### **DESIGNER COLLECTION: OVAL**



#### NATALIE

78"L x 44"W x 24"D | 105 Gallons

AS SHOWN: Whirlpool option w/ standard jets

ALSO AVAILABLE: 👌 🍛 🊻 😃



#### SAVANNAH

66"L x 44"W x 24"D | 80 Gallons 74"L x 44"W x 24"D | 95 Gallons

AS SHOWN: Whirlpool option w/ standard jets

Soaking Tub Whirlpool Thermal Air Combo

ALSO AVAILABLE: 🐧 🥯 🚻 👛



#### NINA

72"L x 44"W x 22"D | 90 Gallons

AS SHOWN: Whirlpool option w/ standard jets

Also available as freestanding. See page 17.

ALSO AVAILABLE: 👌 🍛 🚻 😃





## REDONDO

60" Dia. x 20"D | 80 Gallons 69" Dia. x 18"D | 95 Gallons

AS SHOWN: Whirlpool option w/ standard jets

ALSO AVAILABLE: 🐧 🥯 🚻 👛



# SYLVIA

60"L x 38"W x 22"D | 80 Gallons – no jet recess

66"L x 38"W x 22"D | 85 Gallons – no jet recess

66"L x 42"W x 24"D | 95 Gallons

AS SHOWN: Whirlpool option w/ standard jets

ALSO AVAILABLE: 👌 🥯 🍿 😃



## VANESSA

72"L x 42"W x 21"D | 70 Gallons

AS SHOWN: Whirlpool option w/ standard jets

ALSO AVAILABLE: 👌 🥯 🚻 👛



#### RILEY

60"L x 42"W x 20"D | 80 Gallons 66"L x 42"W x 21"D | 85 Gallons 72"L x 42"W x 21"D | 90 Gallons

AS SHOWN: Whirlpool option w/ standard jets

ALSO AVAILABLE: 0 4 1 4



# YVETTE

72"L x 42"W x 21"D | 85 Gallons

AS SHOWN: Soaker Tub

ALSO AVAILABLE: () ( ) ( )



# DESIGNER COLLECTION

CORNER



#### **DESIGNER COLLECTION: CORNER**



## CLARISSA

55"L x 55"W x 21"D | 60 Gallons

AS SHOWN: Whirlpool option w/ standard jets

ALSO AVAILABLE: 👌 🥯 🚻 👛



#### KATARINA

69"L x 69"W x 26"D | 295 Gallons

AS SHOWN: Whirlpool option w/ standard jets

ALSO AVAILABLE: 👌 🥯 🚻 😃



## COURTNEY

60"L x 48"W x 21"D | 60 Gallons

Available right and left models (Right hand shown)

AS SHOWN: Whirlpool option w/ standard jets

ALSO AVAILABLE: 🐧 🥯 🚻 👛



#### LARA

60"L x 60"W x 19"D | 70 Gallons

AS SHOWN: Whirlpool option w/ standard jets

ALSO AVAILABLE: 🐧 🥯 🚻 😃



#### **ECLIPSE**

64"L x 64"W x 21"D | 95 Gallons

AS SHOWN: Whirlpool option w/ standard jets

\*\*Available as right hand drain only

ALSO AVAILABLE: () ( ) ( )



## RINCON

59"L x 59"W x 18"D | 60 Gallons

59"L x 59"W x 21"D | 65 Gallons

AS SHOWN: Whirlpool option w/ standard jets

ALSO AVAILABLE: 👌 🥯 🚻 😃



ERICA

60"L x 60"W x 24"D | 75 Gallons

AS SHOWN: Whirlpool option w/ standard jets

ALSO AVAILABLE: () () ()




#### WHITNEY

62"L x 62"W x 21"D | 75 Gallons

AS SHOWN: Whirlpool option w/ standard jets





# STUDIO COLLECTION

TUB COLLECTIONS

#### STUDIO COLLECTION





# STUDIO 5959

59"L x 59"W x 21"D | 65 Gallons 20° & 23° Back Slope

AS SHOWN: Whirlpool option w/ standard jets

ALSO AVAILABLE: 👌 🥯 🚻



## STUDIO 6032

60"L x 32"W x 19"D | 45 Gallons, 40° Back Slope AS SHOWN: Whirlpool option w/ standard jets

Available less grab bars (LGB)

ALSO AVAILABLE: 👌 🥯 🎹



## **STUDIO 6036**

60"L x 36"W x 19"D | 50 Gallons, 37° Back Slope AS SHOWN: Whirlpool option w/ standard jets

ALSO AVAILABLE: 👌 🥯 🚻



# STUDIO 6042

60"L x 42"W x 20"D | 45 Gallons, 36° Back Slope AS SHOWN: Whirlpool option w/ standard jets

Available less grab bars (LGB) ALSO AVAILABLE: 👌 🥯 🚻



**STUDIO 7236** 

72"L x 36"W x 19"D | 60 Gallons, 38° Back Slope

AS SHOWN: Whirlpool option w/ standard jets

ALSO AVAILABLE: 👌 🥯 🚻



# STUDIO 7242

72"L x 42"W x 20"D | 70 Gallons, 34° Back Slope AS SHOWN: Whirlpool option w/ standard jets

ALSO AVAILABLE: 👌 🥯 🚻



#### STUDIO COLLECTION



# STUDIO HG

60"L x 42"W x 21"D | 80 Gallons, 25° Back Slope 72"L x 42"W x 21"D | 85 Gallons, 25° Back Slope AS SHOWN: Whirlpool option w/ standard jets ALSO AVAILABLE: 👌 🥯 🚻



#### STUDIO OVAL

60"L x 42"W x 20"D | 80 Gallons, 26° Back Slope 66"L x 42"W x 21"D | 85 Gallons, 36° Back Slope 72"L x 42"W x 21"D | 90 Gallons, 38° Back Slope AS SHOWN: Whirlpool option w/ standard jets ALSO AVAILABLE: 👌 🥯 🚻



#### STUDIO DO

66"L x 44"W x 19"D | 65 Gallons, 38° Back Slope 74"L x 44"W x 19"D | 80 Gallons, 31° Back Slope AS SHOWN: Whirlpool option w/ standard jets ALSO AVAILABLE: 6 😂 🎹











#### KONA

60"L x 36"W x 15"D | 35 Gallons, 16° Back Slope 60"L x 42"W x 15"D | 40 Gallons, 16° Back Slope 60"L x 42"W x 18"D | 45 Gallons, 16° Back Slope 60"L x 42"W x 20"D | 45 Gallons, 16° Back Slope Standard with integral skirt and 3-sided flange

AS SHOWN: Whirlpool option w/ standard jets

ALSO AVAILABLE: ()



#### MARIE 6042

60"L x 42"W x 20"D | 45 Gallons, 34° Back Slope Standard with integral skirt and 3-sided flange AS SHOWN: Whirlpool option w/ standard jets

ALSO AVAILABLE: 0 🐸 🚻



# REGAN

60"L x 32"W x 18"D | 45 Gallons, 28° Back Slope 54"L x 36"W x 18"D | 45 Gallons, 28° Back Slope 60"L x 36"W x 18"D | 50 Gallons, 28° Back Slope 66"L x 32"W x 18"D | 55 Gallons, 27° Back Slope 66"L x 32"W x 15"D | 55 Gallons, 27° Back Slope 72"L x 32"W x 20"D | 60 Gallons, 29° Back Slope Standard with integral skirt and 3-sided flange

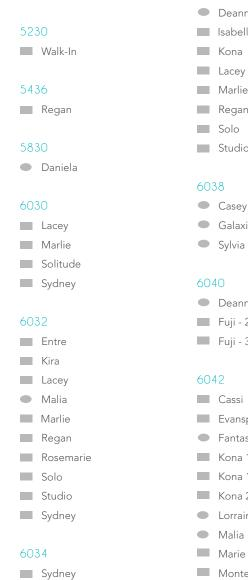
AS SHOWN: Whirlpool option w/ standard jets

ALSO AVAILABLE: (5)

# TUBS BY SIZE

6036

# HYDRO SYSTEMS, INC.



4040

Fuji

<ul><li>Carli</li></ul>	Studio
<ul><li>Deanna</li></ul>	Studio HG
■ Isabella	<ul><li>Studio Oval</li></ul>
Kona	
Lacey	6048
Marlie	Alexis
Regan	Duo
Solo	Jessica
Studio	
	6328
6038	Lacey
Casey	
<ul><li>Galaxie</li></ul>	6536
Sylvia	<ul><li>Annette</li></ul>
6040	6630
<ul><li>Deanna</li></ul>	Lacey
Fuji - 26	
Fuji - 32	6632
	Entre
6042	<ul><li>Elle</li></ul>
Cassi	<ul><li>Estee</li></ul>
Evansport	Lacey
<ul><li>Fantasy</li></ul>	Marlie
Fantasy  Kona 15	Marlie Regan
-	
Kona 15	Regan
Kona 15 Kona 18	Regan
Kona 15 Kona 18 Kona 20 Lorraine Malia	Regan Sydney
Kona 15 Kona 18 Kona 20 Lorraine Malia Marie	Regan Sydney  6634 Solo
Kona 15 Kona 18 Kona 20 Lorraine Malia Marie Monterey	Regan Sydney  6634 Solo
Kona 15 Kona 18 Kona 20 Lorraine Malia Marie	Regan Sydney  6634 Solo

Riley

	Isabella	
	Lacey	
	Lexie	
	Lucy	
	Marlie	
	Melissa	
	Rachael	
	Versailles	
663		
	Casey	
	Galaxie	
	Sylvia	
664		
	Jacqueline	
	Kimberly	
664	42	
	Alyssa	
	Angel	
	Duo	
	Emma	
	Galaxie	
	Liliana	
	Ovation	
	Riley	
	Sylvia	
664	44	
	Galaxie	
	Savannah	

Studio DO

664	-8
	Duo
704	0
	Chloe
	Kellie
	Lauren
	Sophia
704	-3
	Regal
713	4
	Regal
723	2
	Kira
	Lacey
	Regan
	Sydney
723	6
	Aimee
	Caribe
	Charlotte
	Cheyenne
	Elle
	Estee
	Isabella
	Lacey
	Lucy

		Premier
		Rachael
		Solo
		Studio
		Sydney
		Versailles
	723	38
		Andrea
		Mitra
	724	40
		Elizabeth
		Kimberly
		Lacey
		Sydney
	724	12
		Angel
		Angel ED
		Debra
		Evansport
		Fantasy
e		Monterey
ne		Ovation
		Riley
		Studio
		Studio HG
		Studio Oval
		Vanessa

Melissa	Versailles
Premier	<ul><li>Yvette</li></ul>
Rachael	TVCttc
Solo	7244
Studio	<ul><li>Nina</li></ul>
Sydney	Nilla
Versailles	7248
versallies	
7020	Ashley
7238	Duo :
<ul><li>Andrea</li></ul>	Jennifer
<ul><li>Mitra</li></ul>	Jessica
7240	7341
<ul><li>Elizabeth</li></ul>	Danika
<ul><li>Kimberly</li></ul>	
Lacey	7348
Sydney	Victoria
7242	7438
Angel	Eileen
Angel ED	
■ Debra	7442
Evansport	Kayla
Fantasy	Premier
Monterey	
Ovation	7444
Riley	<ul><li>Galaxie</li></ul>
Studio	Lorraine
Studio HG	Savannah
<ul><li>Studio Oval</li></ul>	<ul><li>Studio DO</li></ul>
<ul><li>Vanessa</li></ul>	

74	48
	Atlandia
CC	DRNER
•	5555 Clarissa
<b>•</b>	5959 Studio
•	5959 Rincon
•	6048 Courtney
•	6060 Erica
•	6060 Lara
•	6262 Whitney
•	6464 Eclipse
•	6969 Katarina
RC	DUND
	6020 Redondo
•	6918 Redondo
0\	/ERSIZE
	7260 Penthouse
	7547 Premier
	7844 Mystique
	7844 Natalie
	7848 Alyssa
	8264 Largo
	8442 Ovation
	8650 Eileen

54


■ RECTANGLE • OVAL • CORNER • ROUND

#### TUB REFERENCE GUIDE





























Natalie

Riley

Vanessa

Nina

Rincon

Versailles

Ovation

Rosemarie

Victoria

Kimberly


MODEL NAME AND OUTSIDE DIMENSIONS (Numbers denote tub length, width & depth)	Water Capacity	Gel Coat (G)	Acrylic (A)	Com- posite	Free- standing	Jets	Molded Spout	Skirt	Linear Drain	Micro Mount	Tile Flange	Thermal Air	Pump H.P.	Under- mount	Slope of Backrest
Aimee   72 X 36 X 24	95		А		Ν	6	Ν	Ν	0	Ν	Ν	0	2.25	Ν	32°
Alexis   60 X 48 X 20	65		А		0	8	0	0	0	0	0	0	2.25	0	27°
Alyssa   66 X 42 X 20	80		А		Ν	6	0	Ν	0	Ν	Ν	0	2.25	Ν	23°
Alyssa   78 X 48 X 20	95		А		Ν	8	0	Ν	0	Ν	Ν	0	2.25	Ν	23°
Andrea   72 X 38 X 24	90			С	S	Ν	Ν	S	Ν	Ν	Ν	Ν	Ν	Ν	35°
Angel   66 X 42 X 22	85		А		Ν	8	Ν	Ν	0	Ν	Ν	0	2.25	Ν	24°
Angel   72 X 42 X 22	95		А		Ν	8	Ν	Ν	0	Ν	Ν	0	2.25	Ν	25°
Angel   72 X 42 X 22 ED	95		А		Ν	8	Ν	Ν	0	Ν	Ν	0	2.25	Ν	24°
Annette   65 X 36 X 20	75			С	S	Ν	Ν	S	Ν	Ν	Ν	Ν	Ν	Ν	35°
Ashley   72 X 48 X 20	90		А		Ν	8	0	0	0	0	Ν	0	2.25	0	14°
Atlandia   74 X 48 X 21	95		А		Ν	8	Ν	Ν	0	Ν	Ν	0	2.25	Ν	25°
Caribe   72 X 36 X 19	60	G			N	8	Ν	0	0	0	Ν	0	2.25	0	18°
Carli   60 X 36 X 19	45		А		Ν	6	Ν	Ν	Ν	Ν	Ν	0	2.25	Ν	23°
Casey   60 X 38 X 19	50		А		S	Ν	Ν	S	0	Ν	Ν	0	2.25	Ν	27°
Casey   66 X 38 X 19	50		А		S	Ν	Ν	S	0	Ν	Ν	0	2.25	Ν	27°
Cassi   60 X 42 X 26	90		А		Ν	8	Ν	Ν	0	0	Ν	0	2.25	Ν	21°
Charlotte   72 X 36 X 20	80		А		0	6	0	0	0	0	0	0	2.25	Ν	21°
Cheyenne   66 X 36 X 20	75		А		S	Ν	Ν	S	0	Ν	Ν	0	2.25	Ν	23°
Cheyenne   72 X 36 X 20	80		А		S	Ν	Ν	S	0	Ν	Ν	0	2.25	Ν	25°
Chloe   70 X 40 X 27	110		А		S	Ν	Ν	S	0	Ν	Ν	0	2.25	Ν	30°
Clarissa   55 X 55 X 21	60		А		Ν	6	0	0	0	0	0	0	2.25	Ν	18°
Courtney   60 X 48 X 21	60		А		Ν	6	Ν	0	0	Ν	S	0	2.25	Ν	26°
Daniela   58 X 30 X 20	75			С	S	Ν	Ν	S	Ν	Ν	Ν	0	2.25	Ν	33°
Danika   73 X 41 X 21	95		А		Ν	8	Ν	Ν	0	Ν	Ν	0	2.25	Ν	20°
Deanna   60 X 36 X 22	40		А		Ν	6	Ν	Ν	0	0	Ν	0	2.25	Ν	31°
Deanna   60 X 40 X 22	45		А		Ν	6	Ν	Ν	0	0	Ν	0	2.25	Ν	31°
Debra   72 X 42 X 21	95		А		Ν	8	Ν	Ν	Ν	Ν	Ν	0	2.25	Ν	26°
Duo   60 X 48 X 18	65		А		0	6	0	0	0	0	0	0	2.25	0	26°
Duo   66 X 42 X 19	70		А		0	8	0	0	0	0	0	0	2.25	0	26°
Duo   66 X 48 X 19	80		А		0	8	0	0	0	0	0	0	2.25	0	26°
Duo   72 X 48 X 19	95		А		0	8	0	0	0	0	0	0	2.25	0	28°
Eclipse   64 X 64 X 21	95		А		N	6	N	Ν	0	0	0	0	2.25	0	28°
Eileen   74 X 38 X19	95		А		Ν	8	Ν	Ν	0	0	0	0	2.25	0	26°
Eileen   86 X 50 X 19	110		А		Ν	10	N	Ν	0	0	0	0	2.25	0	35°
Elizabeth   72 X 40 X 24	91		А		S	Ν	Ν	S	0	Ν	Ν	0	2.25	Ν	32°
Elle   66 X 32 X 19	85		А		N	6	Ν	Ν	Ν	0	Ν	0	2.25	0	35°
Elle   72 X 36 X 19	92		А		Ν	6	Ν	Ν	0	0	Ν	0	2.25	0	35°
Emma   66 X 42 X 22	85		А		N	8	N	Ν	0	0	N	0	2.25	N	22°

MODEL NAME AND OUTSIDE DIMENSIONS (Numbers denote tub length, width & depth)	Water Capacity	Gel Coat (G)	Acrylic (A)	Com- posite	Free- standing	Jets	Molded Spout	Skirt	Linear Drain	Micro Mount	Tile Flange	Thermal Air	Pump H.P.	Under- mount	Slope of Backrest
Entré   60 X 32 X 18	45	G			Ν	6	Ν	0	0	0	S	0	2.25	Ν	34°
Entré   66 X 32 X 18	50	G			N	6	N	0	0	0	S	0	2.25	Ν	34°
Erica   60 X 60 X 24	75		А		Ν	6	0	0	0	0	0	0	2.25	0	13°
Estee   66 X 32 X 24	85		А		S	Ν	Ν	S	0	N	N	0	N	Ν	35°
Estee   72 X 36 X 24	92		А		S	Ν	Ν	S	0	Ν	Ν	0	Ν	Ν	35°
Evansport   60 X 42 X 21	80		А		0	8	0	0	0	0	0	0	2.25	0	26°
Evansport   72 X 42 X 21	85		А		0	8	0	0	0	0	0	0	2.25	0	26°
Fantasy   60 X 42 X 21	70		А		0	6	0	0	N	0	0	0	2.25	0	24°
Fantasy   72 X 42 X 21	75		А		0	8	0	0	0	0	0	0	2.25	0	24°
Fuji   40 X 40 X 32	75	G			Ν	6	Ν	Ν	N	0	N	0	2.25	0	6°
Fuji   60 X 40 X 26	85		А		Ν	8	Ν	Ν	0	0	0	0	2.25	0	11°
Fuji   60 X 40 X 32	105	G			Ν	8	Ν	Ν	0	0	Ν	0	2.25	0	11°
Galaxie   60 X 38 X 19	50		А		Ν	6	Ν	Ν	0	0	Ν	0	2.25	0	27°
Galaxie   66 X 38 X 19	55		А		Ν	8	Ν	Ν	0	0	Ν	0	2.25	0	27°
Galaxie   66 X 42 X 19	60		А		Ν	8	Ν	Ν	0	0	Ν	0	2.25	0	29°
Galaxie   66 X 44 X 19	65		А		Ν	8	Ν	Ν	0	0	N	0	2.25	0	28°
Galaxie   74 X 44 X 19	80		А		Ν	8	Ν	Ν	0	0	Ν	0	2.25	0	31°
Isabella   60 X 36 X 19	50		А		0	6	0	0	0	0	0	0	2.25	0	36°
Isabella   66 X 36 X 19	60		А		0	6	0	0	0	0	0	0	2.25	0	36°
Isabella   72 X 36 X 19	70		А		0	6	0	0	0	0	0	0	2.25	0	36°
Jacqueline   66 X 40 X 24	80		А		S	6	Ν	S	0	Ν	Ν	0	2.25	Ν	36°
Jennifer   72 X 48 X 26	90		А		Ν	8	0	Ν	0	0	N	0	2.25	Ν	29°
Jessica   60 X 48 X 21	65		А		Ν	8	Ν	S	0	Ν	0	0	2.25	Ν	20°
Jessica   72 X 48 X 21	75		А		Ν	8	S	S	0	N	0	0	2.25	Ν	20°
Katarina   69 X 69 X 26	295		А		Ν	10	0	Ν	0	0	0	0	2.25	0	20°
Kayla   74 X 42 X 22	95		А		Ν	8	0	Ν	0	0	0	0	2.25	0	26°
Kellie   70 X 40 X 26	110		А		S	Ν	Ν	S	0	Ν	Ν	0	Ν	Ν	30°
Kimberly   66 X 40 X 24	80		А		Ν	6	Ν	Ν	0	N	N	0	2.25	Ν	36°
Kimberly   72 X 40 X 24	90		А		Ν	6	Ν	Ν	0	Ν	Ν	0	2.25	Ν	39°
Kira   60 X 32 X 20	60		А		0	6	Ν	0	0	0	0	0	2.25	0	27°
Kira   72 X 32 X 20	70		А		0	6	Ν	0	0	0	0	0	2.25	0	26°
Lacey   60 X 30 X 17	60		А		0	6	N	0	0	0	0	0	2.25	0	28°
Lacey   60 X 30 X 20	60		А		0	6	Ν	0	0	0	0	0	2.25	0	28°
Lacey   60 X 32 X 20	62		А		0	6	Ν	0	0	0	0	0	2.25	0	28°
Lacey   60 X 36 X 20	65		А		0	6	Ν	0	0	0	0	0	2.25	0	28°
Lacey   63 X 28 X 20	68		А		0	6	Ν	0	0	0	0	0	2.25	0	28°
Lacey   66 X 30 X 20	68		А		0	6	Ν	0	0	0	0	0	2.25	0	28°
Lacey   66 X 32 X 20	70		А		0	6	N	0	0	0	0	0	2.25	0	28°

 $\supset$ 

Marche   M	DESIGNER COLLECTI	DESIGNER COLLECTION SPECIFICATIONS  Options: N = N/A, S = Standard, O =										d, O = Option				
Laney   172 x 30 x 20	OUTSIDE DIMENSIONS						Jets		Skirt							
Lucy   72 X 36 X 20	Lacey   66 X 36 X 20	75		А		0	6	Ν	0	0	0	0	0	2.25	0	28°
Large   177 x 40 x 20	Lacey   72 X 32 X 20	85		А		0	6	Ν	0	0	0	0	0	2.25	0	28°
Large   Lay   La	Lacey   72 X 36 X 20	90		А		0	6	Ν	0	0	0	0	0	2.25	0	28°
Largo   B2X64X19	Lacey   72 X 40 X 20	95		А		0	6	Ν	0	0	0	0	0	2.25	0	28°
Louren   170   A	Lara   60 X 60 X 19	70		А		Ν	6	Ν	0	Ν	0	0	0	2.25	0	30°
Lexis   166 x 36 x 20	Largo   82 X 64 X 19	110	G			Ν	8	Ν	N	0	0	Ν	0	2.25	0	6°
Libra   66 X 42 X 23   95	Lauren   70 X 40 X 27	110		А		S	Ν	Ν	S	0	Ν	Ν	0	Ν	Ν	30°
Lorraine   60 X 42 X 22	Lexie   66 X 36 X 20	75		А		S	Ν	Ν	S	Ν	Ν	Ν	0	Ν	Ν	26°
Loraine   74x 44x 22	Liliana   66 X 42 X 23	95		А		Ν	8	Ν	Ν	0	0	Ν	0	2.25	0	20°
Lucy   66 x 36 x 20	Lorraine   60 X 42 X 22	70		А		Ν	8	Ν	Ν	0	0	Ν	0	2.25	0	22°
Lucy   172 X 36 X 20	Lorraine   74 X 44 X 22	90		А		Ν	8	Ν	Ν	0	0	Ν	0	2.25	0	25°
Makyla 1 75 X 48 X 21         95         A         N         6/6         N         N         O         O         O         2.25         O         17°8 8°           Malia I 60 X 32 X 21         60         A         N         6         N         N         N         O         N         O         2.25         O         25°           Malia I 60 X 32 X 20         60         A         O         6         N         N         N         O         N         O         2.25         O         25°           Marlie I 60 X 30 X 20         62         A         O         6         N         O         N         O         O         O         2.25         O         26°           Marlie I 60 X 36 X 20         65         A         O         6         N         O         N         O         O         O         2.25         O         26°           Marlie I 66 X 32 X 20         75         A         O         6         N         O         N         O         O         O         2.25         O         26°           Melissa I 66 X 36 X 20         75         A         O         6         N         O         O <t< td=""><td>Lucy   66 X 36 X 20</td><td>75</td><td></td><td>А</td><td></td><td>S</td><td>Ν</td><td>Ν</td><td>S</td><td>0</td><td>Ν</td><td>Ν</td><td>0</td><td>Ν</td><td>Ν</td><td>28°</td></t<>	Lucy   66 X 36 X 20	75		А		S	Ν	Ν	S	0	Ν	Ν	0	Ν	Ν	28°
Malia   60 x 32 x 21         60         A         N         6         N         N         N         O         N         O         2.25         O         25°           Malia   60 x 42 x 21         70         A         N         6         N         N         N         O         N         O         2.25         O         25°           Marlie   60 x 30 x 20         60         A         O         6         N         O         N         O         Q         2.25         O         26°           Marlie   60 x 30 x 20         65         A         O         6         N         O         N         O         O         2.25         O         26°           Marlie   60 x 36 x 20         75         A         O         6         N         O         N         O         O         2.25         O         26°           Melissa   66 x 36 x 20         75         A         O         6         N         O         N         O         O         O         2.25         O         26°           Melissa   72 x 36 x 20         85         A         O         8         N         O         O         O         O         2.2	Lucy   72 X 36 X 20	90		А		S	Ν	Ν	S	0	Ν	Ν	0	Ν	Ν	28°
Malia I 60 X 42 X 21         70         A         N         N         N         N         N         O         225         O         225           Marlie I 60 X 30 X 20         60         A         O         6         N         O         N         O         O         2.25         O         226           Marlie I 60 X 32 X 20         65         A         O         6         N         O         N         O         O         2.25         O         226           Marlie I 60 X 36 X 20         70         A         O         6         N         O         N         O         O         0         2.25         O         26°           Marlie I 66 X 36 X 20         75         A         O         6         N         O         N         O         O         0         2.25         O         26°           Melissa I 72 X 36 X 20         85         A         O         8         N         O         O         O         0         0         2.25         O         28°           Melissa I 72 X 36 X 20         85         A         O         8         N         O         O         O         0         0         2.2	Makyla   75 X 48 X 21	95		А		Ν	6/6	Ν	Ν	0	0	0	0	2.25	0	17° & 8°
Marlie I 60 X 30 X 20 60 A O 6 N O N O O O 2.25 O 26°  Marlie I 60 X 32 X 20 62 A O 6 N O N O O O O 2.25 O 26°  Marlie I 60 X 32 X 20 65 A O 6 N O N O O O O 2.25 O 26°  Marlie I 60 X 32 X 20 70 A O 6 N O N O O O O 2.25 O 26°  Marlie I 66 X 32 X 20 70 A O 6 N O N O O O O 2.25 O 26°  Marlie I 66 X 36 X 20 75 A O 6 N O N O O O O 2.25 O 26°  Marlie I 66 X 36 X 20 75 A O 6 N O N O O O O 2.25 O 26°  Melissa I 62 X 36 X 20 85 A O 8 N O O O O O O 2.25 O 28°  Mitra I 72 X 38 X 24 90 C S N N S N N N N N N N N N N N N N N N	Malia   60 X 32 X 21	60		А		Ν	6	Ν	Ν	Ν	0	Ν	0	2.25	0	25°
Marlie I 60 X 32 X 20         62         A         O         6         N         O         N         O         Q         225         O         26°           Marlie I 60 X 36 X 20         65         A         O         6         N         O         N         O         O         Q         225         O         26°           Marlie I 66 X 36 X 20         75         A         O         6         N         O         N         O         O         O         2.25         O         26°           Melissa I 66 X 36 X 20         75         A         O         6         N         O         O         O         0         2.25         O         26°           Melissa I 72 X 36 X 20         85         A         O         8         N         O         O         O         2.25         O         28°           Melissa I 72 X 36 X 20         85         A         O         8         N         O         O         O         2.25         O         28°           Mirra I 72 X 36 X 20         85         A         N         8         O         N         N         N         N         N         N         N         N </td <td>Malia   60 X 42 X 21</td> <td>70</td> <td></td> <td>А</td> <td></td> <td>Ν</td> <td>6</td> <td>Ν</td> <td>Ν</td> <td>Ν</td> <td>0</td> <td>Ν</td> <td>0</td> <td>2.25</td> <td>0</td> <td>25°</td>	Malia   60 X 42 X 21	70		А		Ν	6	Ν	Ν	Ν	0	Ν	0	2.25	0	25°
Marlie I 60 X 36 X 20	Marlie   60 X 30 X 20	60		А		0	6	Ν	0	Ν	0	0	0	2.25	0	26°
Marlie I 66 X 32 X 20         70         A         O         6         N         O         N         O         225         O         26°           Marlie I 66 X 36 X 20         75         A         O         6         N         O         N         O         O         225         O         26°           Melissa I 72 X 36 X 20         85         A         O         8         N         O         O         O         O         225         O         28°           Mitra I 72 X 36 X 20         85         A         O         8         N         O         O         O         O         225         O         28°           Mitra I 72 X 38 X 24         90         C         S         N         N         S         N </td <td>Marlie   60 X 32 X 20</td> <td>62</td> <td></td> <td>А</td> <td></td> <td>0</td> <td>6</td> <td>Ν</td> <td>0</td> <td>Ν</td> <td>0</td> <td>0</td> <td>0</td> <td>2.25</td> <td>0</td> <td>26°</td>	Marlie   60 X 32 X 20	62		А		0	6	Ν	0	Ν	0	0	0	2.25	0	26°
Marlie   66 X 36 X 20         75         A         O         6         N         O         N         O         2.25         O         26°           Melissa   66 X 36 X 20         75         A         O         6         N         O         O         O         2.25         O         28°           Melissa   72 X 36 X 20         85         A         O         8         N         O         O         O         O         2.25         O         28°           Mitra   72 X 38 X 24         90         C         C         S         N         N         S         N <td>Marlie   60 X 36 X 20</td> <td>65</td> <td></td> <td>А</td> <td></td> <td>0</td> <td>6</td> <td>Ν</td> <td>0</td> <td>Ν</td> <td>0</td> <td>0</td> <td>0</td> <td>2.25</td> <td>0</td> <td>26°</td>	Marlie   60 X 36 X 20	65		А		0	6	Ν	0	Ν	0	0	0	2.25	0	26°
Melissa I 66 X 36 X 20         75         A         O         6         N         O         O         O         2.25         O         28°           Melissa I 72 X 36 X 20         85         A         O         8         N         O         O         O         O         2.25         O         28°           Mitra I 72 X 38 X 24         90         C         S         N         N         S         N	Marlie   66 X 32 X 20	70		А		0	6	Ν	0	Ν	0	0	0	2.25	0	26°
Melissa I 72 X 36 X 20         85         A         O         8         N         O         O         O         2.25         O         28°           Mitra I 72 X 38 X 24         90         C         S         N         N         S         N	Marlie   66 X 36 X 20	75		А		0	6	Ν	0	Ν	0	0	0	2.25	0	26°
Mitra   72 x 38 x 24         90         C         S         N         N         S         N	Melissa   66 X 36 X 20	75		А		0	6	Ν	0	0	0	0	0	2.25	0	28°
Monterey I 60 X 42 X 24         85         A         N         8         O         N         O         O         O         2.25         O         25°           Monterey I 72 X 42 X 24         90         A         N         8         O         N         O         O         O         2.25         O         25°           Mystique I 78 X 44 X 22         110         A         N         10         O         N         O         N         O         2.25         N         17°           Natalie I 78 X 44 X 22         105         A         N         8         N         N         O         N         N         0         2.25         N         41°           Nina I 72 X 44 X 22         90         A         O         8         N         O         O         N         O         2.25         N*         41°           Nina I 72 X 44 X 22         90         A         O         8         N         O         O         N         O         2.25         O***         30°           Ovation I 60 X 42 X 20         45         A         O         6         O         O         O         O         2.25         O         36°	Melissa   72 X 36 X 20	85		А		0	8	Ν	0	0	0	0	0	2.25	0	28°
Monterey   72 X 42 X 24         90         A         N         8         O         N         O         O         O         2.25         O         25°           Mystique   78 X 44 X 22         110         A         N         10         O         N         O         O         N         O         2.25         N         17°           Natalie   78 X 44 X 24         105         A         N         8         N         N         O         N         N         O         2.25         N         41°           Nina   72 X 44 X 22         90         A         O         8         N         O         O         N         O         2.25         N*         41°           Ovation   60 X 42 X 20         45         A         O         6         O         O         O         O         0         2.25         O         35°           Ovation   66 X 42 X 21         60         A         O         6         O         O         O         O         2.25         O         36°           Ovation   72 X 42 X 21         70         A         O         6         O         O         O         O         0         2.25         O	Mitra   72 X 38 X 24	90			С	S	Ν	Ν	S	Ν	N	Ν	Ν	Ν	Ν	35°
Mystique I 78 X 44 X 22         110         A         N         10         O         N         O         N         O         2.25         N         17°           Natalie I 78 X 44 X 24         105         A         N         8         N         N         O         N         N         O         2.25         N         41°           Nina I 72 X 44 X 22         90         A         O         8         N         O         O         N         O         2.25         N**         30°           Ovation I 60 X 42 X 20         45         A         O         6         O         O         O         O         0         2.25         O         35°           Ovation I 66 X 42 X 21         60         A         O         6         O         O         O         O         2.25         O         36°           Ovation I 72 X 42 X 21         70         A         O         6         O         O         O         O         2.25         O         34°           Ovation I 84 X 42 X 24         80         G         N         8         N         N         O         N         O         2.25         O         38°	Monterey   60 X 42 X 24	85		А		Ν	8	0	Ν	0	0	0	0	2.25	0	25°
Natalie I 78 X 44 X 24         105         A         N         8         N         N         O         N         N         O         2.25         N         41°           Nina I 72 X 44 X 22         90         A         O         8         N         O         O         N         O         2.25         O**         30°           Ovation I 60 X 42 X 20         45         A         O         6         O         O         O         O         O         2.25         O         35°           Ovation I 66 X 42 X 21         60         A         O         6         O         O         O         O         2.25         O         36°           Ovation I 72 X 42 X 21         70         A         O         6         O         O         O         O         2.25         O         34°           Ovation I 84 X 42 X 24         80         G         N         8         N         N         O         N         O         2.25         O         31°           Penthouse I 72 X 60 X 20         95         G         N         8         N         O         O         O         O         2.25         O         38°	Monterey   72 X 42 X 24	90		А		N	8	0	Ν	0	0	0	0	2.25	0	25°
Nina   72 X 44 X 22         90         A         O         8         N         O         O         N         O         2.25         O**         30°           Ovation   60 X 42 X 20         45         A         O         6         O         O         O         O         O         2.25         O         35°           Ovation   66 X 42 X 21         60         A         O         6         O         O         O         O         O         2.25         O         36°           Ovation   72 X 42 X 21         70         A         O         6         O         O         O         O         O         2.25         O         36°           Ovation   84 X 42 X 24         80         G         N         8         N         N         O         N         O         2.25         O         31°           Penthouse   72 X 60 X 20         95         G         N         8         N         O         O         N         O         2.25         O         38°           Premier   72 X 36 X 19         60         A         O         8         O         O         O         O         2.25         O         37°	Mystique   78 X 44 X 22	110		А		Ν	10	0	Ν	0	0	Ν	0	2.25	Ν	17°
Ovation   60 x 42 x 20         45         A         O         6         O         O         O         O         2.25         O         35°           Ovation   66 x 42 x 21         60         A         O         6         O <t< td=""><td>Natalie   78 X 44 X 24</td><td>105</td><td></td><td>А</td><td></td><td>Ν</td><td>8</td><td>Ν</td><td>Ν</td><td>0</td><td>Ν</td><td>Ν</td><td>0</td><td>2.25</td><td>Ν</td><td>41°</td></t<>	Natalie   78 X 44 X 24	105		А		Ν	8	Ν	Ν	0	Ν	Ν	0	2.25	Ν	41°
Ovation   66 X 42 X 21         60         A         O         6         O         O         O         O         0         2.25         O         36°           Ovation   72 X 42 X 21         70         A         O         6         O         O         O         O         O         2.25         O         34°           Ovation   84 X 42 X 24         80         G         N         8         N         N         O         N         O         2.25         O         31°           Penthouse   72 X 60 X 20         95         G         N         8         N         O         O         N         O         2.25         O         38°           Premier   72 X 36 X 19         60         A         O         8         O         O         O         O         2.25         O         37°           Premier   74 X 42 X 19         80         A         N         8         O         N         O         O         O         2.25         O         56°           Premier   75 X 47 X 19         95         A         N         8         O         N         O         O         O         0         2.25         O         59°	Nina   72 X 44 X 22	90		А		0	8	Ν	0	0	0	Ν	0	2.25	0**	30°
Ovation   72 X 42 X 21         70         A         O         6         O         O         O         O         2.25         O         34°           Ovation   84 X 42 X 24         80         G         N         8         N         N         O         N         O         2.25         O         31°           Penthouse   72 X 60 X 20         95         G         N         8         N         O         O         N         O         2.25         O         38°           Premier   72 X 36 X 19         60         A         O         8         O         O         O         O         O         2.25         O         37°           Premier   74 X 42 X 19         80         A         N         8         O         N         O         O         O         O         2.25         O         56°           Premier   75 X 47 X 19         95         A         N         8         O         N         O         O         O         O         2.25         O         59°	Ovation   60 X 42 X 20	45		А		0	6	0	0	0	0	0	0	2.25	0	35°
Ovation I 84 X 42 X 24         80         G         N         8         N         N         O         O         N         O         2.25         O         31°           Penthouse I 72 X 60 X 20         95         G         N         8         N         O         O         N         O         2.25         O         38°           Premier I 72 X 36 X 19         60         A         O         8         O         O         O         O         O         2.25         O         37°           Premier I 74 X 42 X 19         80         A         N         8         O         N         O         O         O         O         2.25         O         56°           Premier I 75 X 47 X 19         95         A         N         8         O         N         O         O         O         O         2.25         O         59°	Ovation   66 X 42 X 21	60		А		0	6	0	0	0	0	0	0	2.25	0	36°
Penthouse I 72 X 60 X 20         95         G         N         8         N         O         O         N         O         2.25         O         38°           Premier I 72 X 36 X 19         60         A         O         8         O         O         O         O         O         2.25         O         37°           Premier I 74 X 42 X 19         80         A         N         8         O         N         O         O         O         2.25         O         56°           Premier I 75 X 47 X 19         95         A         N         8         O         N         O         O         O         2.25         O         59°	Ovation   72 X 42 X 21	70		А		0	6	0	0	0	0	0	0	2.25	0	34°
Premier I 72 X 36 X 19         60         A         O         8         O         O         O         O         2.25         O         37°           Premier I 74 X 42 X 19         80         A         N         8         O         N         O         O         O         2.25         O         56°           Premier I 75 X 47 X 19         95         A         N         8         O         N         O         O         O         2.25         O         59°	Ovation   84 X 42 X 24	80	G			N	8	N	N	0	0	N	0	2.25	0	31°
Premier I 74 X 42 X 19         80         A         N         8         O         N         O         O         O         2.25         O         56°           Premier I 75 X 47 X 19         95         A         N         8         O         N         O         O         O         2.25         O         59°	Penthouse   72 X 60 X 20	95	G			N	8	N	0	0	0	N	0	2.25	0	38°
Premier I 75 X 47 X 19 95 A N 8 O N O O O 2.25 O 59°	Premier   72 X 36 X 19	60		А		0	8	0	0	0	0	0	0	2.25	0	37°
	Premier   74 X 42 X 19	80		А		N	8	0	N	0	0	0	0	2.25	0	56°
Rachael I 66 X 36 X 20 80 A O 6 N O O O O 2.25 O 28°	Premier   75 X 47 X 19	95		А		N	8	0	N	0	0	0	0	2.25	0	59°
	Rachael   66 X 36 X 20	80		A		0	6	N	0	0	0	0	0	2.25	0	28°

												Options.	IN - IN/A, S	- Stariuari	u, O – Option
MODEL NAME AND OUTSIDE DIMENSIONS (Numbers denote tub length, width & depth)	Water Capacity	Gel Coat (G)	Acrylic (A)	Com- posite	Free- standing	Jets	Molded Spout	Skirt	Linear Drain	Micro Mount	Tile Flange	Thermal Air	Pump H.P.	Under- mount	Slope of Backrest
Rachael   72 X 36 X 20	90		А		0	8	N	0	0	0	0	0	2.25	0	31°
Redondo   60 Dia. X 20	80		А		N	6	N	N	Ν	0	Ν	0	2.25	0	31°
Redondo   69 Dia. X 18	95		А		Ν	8	Ν	N	Ν	0	Ν	0	2.25	0	36°
Regal   70 X 43 X 19	80	G			N	6	Ν	N	0	0	Ν	0	2.25	0	31°
Regal   71 X 34 X 19	65	G			Ν	6	Ν	Ν	0	0	Ν	0	2.25	0	31°
Riley   60 X 42 X 21	80		А		N	6	0	N	Ν	0	Ν	0	2.25	0	26°
Riley   66 X 42 X 21	85		А		Ν	6	0	Ν	Ν	0	Ν	0	2.25	0	36°
Riley   72 X 42 X 21	90		А		N	6	0	N	N	0	Ν	0	2.25	0	38°
Rincon   59 X 59 X 21	65		А		Ν	6	0	0	0	0	0	0	2.25	0	23°&20°
Rosemarie   60 X 32 X 18	55		А		0	6	N	0	0	0	0	0	2.25	0	23°
Savannah   66 X 44 X 24	80		А		Ν	10	0	Ν	0	0	Ν	0	2.25	0	24°
Savannah   74 X 44 X 24	95		А		N	10	0	N	0	0	N	0	2.25	0	24°
Solitude   60 X 30 X 20	50		А		0	6	N	0	0	0	0	0	2.25	0	30°
Solo   54 X 30 X 19	40		А		N	6	N	0	0	0	0	0	2.25	0	38°
Solo   60 X 32 X 19	45		А		0	6	N	0	0	0	0	0	2.25	0	36°
Solo   60 X 36 X 19	50		А		0	6	0	0	0	0	0	0	2.25	0	37°
Solo   66 X 34 X 19	55		А		0	6	N	0	0	0	0	0	2.25	0	35°
Solo   72 X 36 X 19	60		А		0	6	0	0	0	0	0	0	2.25	0	38°
Sophia   70 X 40 X 26	110		А		S	Ν	N	S	0	Ν	Ν	0	Ν	Ν	30°
Sydney   60 X 30 X 17	60		А		Ν	6	N	S	0	N	S	0	2.25	Ν	28°
Sydney   60 X 30 X 20	60		А		Ν	6	Ν	S	0	Ν	S	0	2.25	Ν	28°
Sydney   60 X 32 X 20	63		А		Ν	6	N	S	0	S	S	0	2.25	Ν	28°
Sydney   60 X 34 X 20	66		А		Ν	6	Ν	S	0	S	S	0	2.25	Ν	28°
Sydney   66 X 32 X 20	66		А		Ν	6	N	S	0	S	S	0	2.25	Ν	28°
Sydney   72 X 32 X 20	75		А		Ν	6	Ν	S	0	S	S	0	2.25	Ν	28°
Sydney   72 X 36 X 20	85		А		Ν	6	N	S	0	S	S	0	2.25	Ν	28°
Sydney   72 X 40 X 20	90		А		Ν	6	Ν	S	0	0	S	0	2.25	Ν	28°
Sylvia   60 X 38 X 21	80		А		Ν	6	N	Ν	0	0	Ν	0	2.25	Ν	20°
Sylvia   66 X 38 X 21	85		А		Ν	8	Ν	Ν	0	0	Ν	0	2.25	Ν	23°
Sylvia   66 X 42 X 21	95		А		N	8	N	Ν	0	0	Ν	0	2.25	Ν	21°
Vanessa   72 X 42 X 21	70		А		Ν	6	Ν	Ν	0	Ν	Ν	0	2.25	Ν	37°
Versailles   66 X 36 X 20	75		А		0	8	N	0	Ν	0	0	0	2.25	0	23°
Versailles   72 X 36 X 20	80		А		0	8	N	0	Ν	0	0	0	2.25	0	25°
Versailles   72 X 42 X 20	85		А		0	8	N	0	Ν	0	0	0	2.25	0	25°
Victoria   73 X 48 X 24	105		А		N	8	0	Ν	0	0	0	0	2.25	0	38°&26°
Walk-In   52 X 30 X 40	74	G			N	6	N	Ν	Ν	N	S	0	2.25	Ν	12.4°
Whitney   62 X 62 X 21	75		А		N	6	0	Ν	0	0	0	0	2.25	0	20° & 7°
Yvette   72 X 42 X 21	85		А		N	8	0	Ν	0	Ν	Ν	0	2.25	Ν	28°



#### SHOWER PANS



## SQUARE PAN

HP 3232 32" X 32"

HP 3636 36" X 36"

HP 4242 42" X 42"



# CORNER PAN

HPN 3636 36" X 36"

HPN 3838 38" X 38"

HPN 4242 42" X 42"

HPN 4833 48" X 33" RH/LH



#### **TRANSITIONS**

HPT 3636 36" X 36"

HPT 4242 42" X 42"

HPT 6032 60" X 32" End Drain L/R

\* With concealed drain

Hydro Systems' complete line of Shower Pans is available in a variety of shapes, sizes and the same fashion colors as our bathtubs. Now you have the flexibility to match any color scheme you've selected for your bathing environment.

Shower Pans are available in acrylic and gel coat.

\* Transitions pan with Zen floor option





#### RECTANGULAR PAN

HP 3460 34" X 60"

HP 3634 36" X 34"

HP 3642 36" X 42"

HP 4234 42" X 34"

HP 4248 42" X 48"

HP 4834 48" X 34"

HP 6030 60" X 30" End Drain L/R

HP 6032 60" X 32"

HP 6032 60" X 32" End Drain L/R

HP 6033 60" X 33"

HP 6034 60" X 34"

HP 6736 67" X 36"

HP 7236 72" X 36"

HP 7536 75" X 36" drain off center

HP 4450R 44" X 50" Roll in

HP 6050R 60" X 50" Roll in

HPS 6034 60" X 34" with tiered lip



# UNIVERSAL SHOWER PAN


HP 3232 32" X 32"

HP 3636 36" X 36"

HP 4242 42" X 42"

This sleek pan allows for a seamless transition from bathroom floor to waterproof shower. Due to the solid nature of the product, this pan requires no support, and the benefit of a consistent, perfect draining shower base. This pan has custom sizing options allowing for virtually any size or shape of pans and has the ability to custom locate the drain in the base.





# LIFESTYLE COLLECTION

#### LIFESTYLE COLLECTION

HS 3636

Interior 34" X 32" X 77"



HS 4236

Interior 40" X 32" X 77"



HS 6030 BF

Interior 60" X 30" X 77"



HS 6033

Interior 58" X 32" X 77"



HS 3636 BF

Interior 34" X 32" X 77"



HS 4236 BF

Interior 40" X 35" X 77"



HT 6032

Interior 58" X 31" X 74"



HS 6032TBF

Interior 60" X 36" X 77"



HS 3817

Interior 35½" X 35½" X 77"



HS 4450

Interior 42" X 49" X 77"



HS 6032 BF

Interior



60" X 32" X 77"



# HS 3837 BF

Interior 36" X 36" X 77"



HS 4452

Interior

42" X 48" X 77"



#### • Gel Coat Finish

- Flame spread rating of 200 or less
- Smoke density rating of 450 or less per ASTM E84
- Two built-in soap shelves
- Galvanized steel reinforced stiffeners
- Slip resistant floor

- 18" Satin finish stainless steel grab bar horizontally mounted
- 24" Satin finish stainless steel grab bar
- 30" Satin finish stainless steel curtain rod, installed
- Drain is brass body, self-caulking with stainless steel strainer
- Unit is packaged in cardboard box on a forklift pallet
- Full LTL wooden shipping crate available as an option

SPECIALTY TUBS & SINKS





## The Walk In Tub

#### Bringing The Outdoor Spa Experience Indoors

Our active lifestyles subject us to more aches and pains than ever before. Whereas modern medicine has afforded micro surgeries and other solutions to what would have been sidelining injuries a decade ago, modern bathtub technology has brought the outdoor spa indoors.

The Lifestyle 5230 is a tub that allows the therapeutic benefits of a horizontal bathtub to be realized on a vertical format. Add to that the fact that there is no climbing in and out, and the benefits of this tub prove countless.

For decades the classic designs for indoor therapeutic bathtubs have been somewhat horizontal elements. Luxury tubs have been created for lying down and lounging while reaping the benefits of hot water. With the

52"L x 30"W x 40"D

74 Gallons

12.4° Slope





creation of the Lifestyle 5230, all the benefits of a traditional tub are now in a vertical position, mirroring the position of a traditional outdoor spa. Add to this the ease of entry and exit allowed with the door and you have the best of both worlds.

With the 5230 footprint, standard 8" filler shelf and extension panel, a retrofit into an existing 6030 or 6032 opening now allows for more options and a roomier bathing experience with this design of tub. Compared to similar style tubs on the market, this unit has a lower threshold, comfortable seat height and, with its 40 inch overall height and wider seat, provides more room and a better soaking height while seated. These are just some of the advantages of the vertical bathtub!



#### PETOPIA

## Pet Spa

A fully customizable tub for the member of the family that is too often overlooked. The Petopia Pet Spa can be made with all the collar bells and dog whistles available on any other tub.





## TOWER

Contrived from our solid surface collection we have brought you the Tower. These can be added to any of our freestanding bathtubs allowing you to use traditional Roman faucets.

When ordering a Designer Collection bathtub the Tower can also accommodate a blower within it. If ordering a whirlpool the pump can be contained as well but is only available on certain freestanding models. This will change the depth of the shelf to a maximum of 14". Available in a small or large

size and is always an inch below the deck of your selected bathtub.



ABOUT SHOWERS **SPECIALTY FEATURES** ARTICLES







#### DELICATE TOUCH

## Fine Laundry Sink

The Delicate Touch sink is the first of a line of sinks from Hydro Systems. It's zen outward design, complimented by its depth, allows this laundry sink to be both contemporary in look while practical to use. The ample drying shelf, teamed with either the washboard or smooth slope interior (both available), affords all of the basics required to launder all of your delicates while showcasing your decor. The optional forced-air aeration system provides millions of agitating bubbles to aid in washing. Pleasing looks combined with functional design and premium performance, the Delicate Touch sink redefines the standard and sets the bar for laundry sinks.

21"L x 26"W x 14"D AVAILABLE: 💍 🚻









### SOLID SURFACE SINKS

Hydro Systems solid surface sink collection is made from the earth's rich natural elements. We have crafted these solid-surface vessels with the latest in eco-friendly technology. Using our blend of fine natural minerals and the best in engineered composites, this is liquefied and then molded into the ultimate natural sink. The unique process ensures a sink that is completely solid throughout, with the incredibly durable foundation.





ARC 22" X 14" X 6"



**ELLIPSE** 

22" X 15" X 4"



BLOCK

22" X 18" X 4" 25" X 18" X 4"



#### PRISM

22" X 15" X 4" 39" X 15" X 4"





# FEATURES & ACCESSORIES

#### HYDRO SYSTEMS

## AN IN-DEPTH LOOK

A question that is often poised is "Why Hydro Systems?" The following pages provide an in-depth look at what makes Hydro Systems bathtubs the best built, best backed, best performing bathtubs on the market.

#### MATERIALS

qualities of natural rock.

77

- 1 OUALITY OF ACRYLIC SHEET & FIBERGLASS REINFORCEMENT Hydro Systems uses only the highest quality acrylic. That quality combined with an extra thickness produces a superior product for our customers. Our exclusive resin and fiberglass structure combined with top quality acrylic make us leaders in heat reflectivity, structural integrity and dimensional stability.
- COMPOSITE MATERIALS The use of composite materials reinvents the bathing experience with exquisitely hand-crafted bathtubs made from the earth's rich natural elements. We have crafted this luxurious range of seamless, solid-surface vessels with the latest in eco-friendly technology. Using our remarkable blend of fine natural minerals and the best in engineered composites, this hybrid material is liquefied and then molded into the ultimate natural bathtub. The unique process ensures a bathtub that is completely solid throughout, with the incredibly durable foundation and insulating
- 3 LONG-LASTING, BEAUTIFUL FINISHES Hydro Systems tubs are made of durable, easy to clean acrylic that will never fade, stain or lose its luster or marine grade, hi-gloss gel coat. Our long lasting, high gloss finish requires a minimal amount of care while providing both sound and temperature insulation. Choose from a wide spectrum of colors that will make your bathing experience beautiful and relaxing.
- 4 THE SUPPORT PLATFORM Our integrally encapsulated easy level support platform makes installation fast and easy.
- 5 THE RIGID PIPE CONSTRUCTION Our hygienically safe, self-draining whirlpool systems, constructed of 100% rigid PVC pipe, prevent bacterial growth due to mildew, algae and other germ laden problems.
- 6 CUSTOM PUMP LOCATIONS For your unique spacing requirements, we will custom locate the pump at no additional charge to you.
- 7 CUSTOM LOCATED, ADJUSTABLE Volume Controllable Jets Ensure the comfort of your tub by individually locating our fully adjustable, volume controllable jets at no additional charge.

#### 8 HYDRO SYSTEMS "SOFT TOUCH" ELECTRONIC CONTROL PANEL OR REMOTE CONTROL

The Hydro Systems "Soft Touch" Electronic Control Panel and the Remote Control Panel each put the controls right at your fingertips - wherever they happen to be.

#### STANDARD SAFETY FEATURES

Slip resistant bottoms and antivortex safety suction covers ensure safety for every member of your family. Hydrozone, standard on all thermal air systems and whirlpool systems, greatly aid in keeping the water clean and pristine, "like bathing in bottled water." In addition, all tubs are manufactured in accordance with the appropriate IAPMO and UL requirements, where applicable.

#### OUICK, SHORT LEAD TIMES

You've made your decision; you've selected your Hydro Systems whirlpool tub. Now you want your whirlpool tub for immediate installation. Only at Hydro Systems can you get Hydro Express. We will produce your custom whirlpool tub and ship it nationally in four (4) working days!

#### THERMAL AIR THERMAL AIR SYSTEM

Wash away stress and fatigue with our Thermal Air System. Thousands of tiny heated bubbles engulf your body in a therapeutic massage from the top of your neck to the soles of your feet. Thermal Air will exceed your expectations by producing a full sensory experience that soothes body to make it more receptive to the massage.



The air movement - from strategically placed, barely visible air jets – activates the immune system and increases blood circulation. The combination of heat and air movement, along with water, creates an unparalleled therapeutic effect while relieving sore muscles, joint pain and inflammation.

#### UJHIRI POOL

#### POWERFUL MASSAGING JETS SOOTH SORE, ACHING MUSCLES

Experience deep therapeutic massage for sore, aching muscles with our Whirlpool massage therapy. High-performance jets targeted to specific body areas promote increased blood flow, resulting in pain relief, improved flexibility and possibly even the reduction of the appearance of cellulite. Whirlpool therapy can greatly benefit those with specific problems such as backaches, neck pain, sprains or other injuries.

#### CUSTOMIZE & DESIGN YOUR HYDROTHFRAPY **EXPERIENCE**

Let Hydro Systems help you achieve the ultimate in personal bathing satisfaction. We allow you the flexibility to customize your tub with personal jet location, quantity of jets and type of jet therapy. While some companies may try to convince you that "one size fits all" for their convenience, we celebrate the difference in us all and the belief that a personalized hydrotherapy session ensures the greatest benefit to every individual. We do not sell a "tub in a box" — our bathtubs are built per order allowing us to create the desired experience into every bathtub we build.

#### **JETS**

Experience the Difference with Jetted Comfort



#### STANDARD STUDIO JET

The standard builder jet is a directional jet that has the added benefits of volume control, thus allowing you to increase or decrease the pressure of the massage in different directions.



#### STANDARD ADJUSTABLE/ DIRECTIONAL DESIGNER JET

This is Hydro Systems standard whirlpool jet. It is directionally adjustable by moving the nozzle. The pressure is adjusted by rotating the jet from full flow to completely off.



#### SWIRLING ADJUSTABLE DESIGNER JET

This popular upgrade provides a swirling, pulsating flow of water. Just as the Standard Adjustable/ Directional Designer jet, the pressure is adjustable by easily rotating the jet face.



#### JUMBO JET

This optional, extra large therapeutic jet was adapted from the outdoor spa industry. This jet produces a higher water flow volume, with less velocity. It is fully adjustable, with directional and volume controls, providing a great option to a whirlpool system.



#### JUMBO ROTATING JET

This extra large spinning therapeutic jet was also adapted from the outdoor spa industry. Similar in operation to the Swirling Designer Jet, this jet affords a rotational, pulsating action.



#### MICRO THERAPY JET

This jets' unique size allows it to be placed in areas of the tub where a traditional jet will not fit. Many customers opt for these jets near armrests as hand, wrist or lower arm jets for carpal tunnel syndrome relief. This jet is volume controllable.



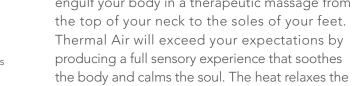
#### BACK MASSEUSE SYSTEM 1

These jets are available with the Back Masseuse System 1 and are installed in a series of 6 jets operated by a single volume control. A pulsation massage is creating by the swirling action of these jets, providing greater relief than a single jet.



#### BACK MASSEUSE SYSTEM 2

These jets are available with the Back Masseuse System 2 and are controlled by an electronic keypad. This 6 jet series offers direct flow onto your back. The electronic keypad directs the jets to operate in a Shiatsu pattern utilizing only two jets at a time, as well as the speed of transition from one pair of jets to another.



## TUB SKIRTS

#### TUB + SKIRT = ENDLESS POSSIBILITIES

With the availability of the seamed and seamless skirts, the opportunities and palette of ideas are endless. Peninsula, corner, free standing, Zen, corner with access skirt: if you can think of the application we can build the tub. Just a brief look at some of the designs captured here is just a glimpse of the possibilities.

Sydney-T skirt (no access): this skirt addition gives the modern Sydney a much more traditional look.



#### SEAMED & SEAMLESS SKIRTS

Seamless skirts are now an option on any tub that can have a skirt. This option affords corner and peninsula installations with ease. Along with the molded flange and new armrest options, the palette is full for any design! 1, 2, 3 & 4 SIDED

#### CORNER SKIRTS

To complete the exterior finish of our corner models, this single-piece molded panel option offers access to the system's interior.



Erica with corner skirt

Ovation with a Zen skirt (no access): a 1-sided seamed skirt which meets between the lip of the tub and skirt giving this tub a clean look.









Lacey with the 2-sided seamless skirt



Lacey with a floating skirt: The floating skirt is designed to give your skirted tub a smaller footprint in the bathroom.



Sydney with an access panel option: now offered is the optional access panel to the current seamless skirted Sydney allowing you the ease of reaching any components added to your bathtub.



Lacey with a Standard skirt option: this skirt option is designed with a beveled skirt panel which gives a more conventional look and also allows you to access equipment when ordering any type of system on your bathtub.





Melissa with 3-sided seamless skirt

### TUB OPTIONS

#### MOLDED ARMRESTS

Molded arm rests are now available on virtually any tub in the entire product line! This new option opens an entirely new chapter in the history of customizing a tub any way desired.

\* Adding armrest to bathtub will create an interior detail line.





#### WATERFALL SPOUT

What a wonderfully relaxing way to further enhance your bathing experience and whirlpool system. Sit back and relax while our integrally molded-in waterfall fill spout fills your tub with a beautiful sheet of cascading water – available on most of our models. The waterfall fill spout adds style to your bathroom and fits with any style of hot and cold valves you select to compliment your existing bathroom decor. Our recirculating waterfall option provides the tranquil sound of a real waterfall, bringing the serenity of outdoors right into your home. These waterfall fill spouts come ready-to-plumb with a 3/4" M.I.P. PVC adapter. Faucet valves not supplied by Hydro Systems.



#### MICRO MOUNT

The Micro Mount feature not only gives your bathtub a whole new look but it also provides you easier access upon exiting your tub as the deck sits more flush with your surroundings. When adding the micro mount it's reducing the standard lip height of your tub to minus (+-) 3/8" to 5/8.

\*Available on all drop-in bathtubs without a decorative edge





#### LINEAR DRAIN

The linear drain option is a must! Not only does this feature give your bathtub a sleek and stylish look but it also adds an inch more to your tub's depth allowing you to soak even deeper into the warmth of your bathtub.



#### HYDRO BLANKET

Close your eyes, lean back and feel the warmth of the Hydro Blanket that emanates through the acrylic tub surface. By integrating radiant heat panels into the structure of your bathtub the result is a seamless improvement in your overall bathing experience. To best satisfy our full array of models & personalize your experience, we offer multi-zone heat allowing you to pick from 2–5 heat zones on your bath. Your bath, your desired session, your design... simply improved.





#### GRAB BARS

A set of our optional grab bars enhance the styling and add functionality to any Hydro Systems bathtub.

#### COLONIAL GRAB BARS

Designed to be mounted on most flat or curved surfaces, these grab bars are designed for quick removal and remounting without access to the backside of the tub. (as seen on page 31)



#### UNIVERSAL GRAB BARS

Due to mounting design and angles, this bar affords a mounting solution in virtually any position on any tub. There are two different length bars available - 5¾" and 7¾" - with the longer one working nicely on larger tubs.



#### COLOR

Sometimes, all a room needs to go from drab to dramatic is one bold stroke of color. Whether you are blending into a space you've created or accenting your style with a knockout centerpiece of design, we've got your color!

Hydro Systems offers a wide spectrum of colors to give you the freedom to match or coordinate to any palette. Note: Colors are as accurate as printing will allow. Please consult your Sales Representative regarding exact colors prior to making your final purchase. Other colors may be available.



## INDULGE

SIT, RELAX, & ESCAPE

Indulge is a highly innovative bathing therapy that infuses water with millions of micro sized, oxygen rich molecules that helps cleanse, heal and restore skin, and help relax mind and body for the ultimate luxury bath experience!

Indulge micro bubble system promotes relaxation by stimulating your skin in a "massage" effect, which has been known to improve sleep and leave your body feeling warm long after exiting the bath.

Using your Indulge micro bubble system 20 minutes a day will help to make your skin look and feel younger, improve collagen production, and help to reduce fine lines and wrinkles.

The Indulge micro bubble system maintains your water temperature through the exothermic reaction of the millions of bubbles exploding all around you.

The Indulge Micro bubble system eliminates bacteria and unhealthy toxins such as Legionella, and Aeruginosa leaving you with the peace of mind of bathing in clean water.

Indulge "Sauna" effect helps to improve your bodies circulation which helps to dislodge unwanted toxins and bring more oxygen and nutrients to your skin leaving it healthy and moisturized.





### HYDROZONE

## HYDROZONE

#### LIKE BATHING IN BOTTLED WATER...

#### THE ULTIMATE IN SANITARY BATHING

Just imagine your peace of mind knowing that while indulging yourself with hydrotherapy, you're also using nature's method to purify your water. At Hydro Systems we offer you the choice of adding HydrOzone to your Hydrotherapy system. HydrOzone introduces natural ozone to immediately begin sanitizing your water while running your Hydrotherapy system. This revolutionary feature creates an anti-bacterial environment in your bath and plumbing system. It's an easy and cost-effective way to ensure a sanitary bathing environment every time you step into your tub.

#### BENEFITS OF HYDROZONE ALL NATURAL AND SAFE

Ozone is made naturally from the oxygen we breathe. Instead of having two atoms of oxygen, ozone has three, with the extra atom creating a powerful and natural sanitizer. In water, ozone lasts just long enough – less than one second – to do its purification job. Then it reverts back to regular oxygen, leaving no by-products in the water.

#### EFFECTIVE AND PROVEN

Ozone is 200 times stronger than household bleach as a purifier. It has been used for over 100 years to sanitize municipal water sources. The City of Los Angeles operates one of the largest ozone municipal water treatment plants in the world. Almost all bottled water is treated with ozone. And more than 90% of hot tubs and spas already use ozone sanitation systems – not to mention the White House swimming pool and most major water parks and large aquariums.

#### AUTOMATIC AND MAINTENANCE-FREE

Ozone is automatically introduced to the bath water when the pump is turned on. The HydrOzone system will operate maintenance-free for 9,000 one-hour bathing sessions. That's a one-hour bath a day for approximately 25 years!





#### HEAT THERAPY

## Hydro Thermal Therapy

For centuries cultures in Europe, Asia and North America have understood the benefits of natural hot spring soaking for temporary relief of aches and pains, and as a remedy for many other illnesses. Today you can bring these wonderful benefits right into your home as part of your personal hydrotherapy experience. One of the three principles of hydrotherapy is heat, often referred to as hydrothermal therapy. Immersion in hot water raises the body temperature and causes blood vessels to dilate, improving circulation and helping melt away aches and pains.

#### THE HYDROTHERMAL THERAPY EXPERIENCE

Of course everyone's body will react differently to various forms of hydrotherapy but the following is a basic breakdown of what you might expect from a typical hydrothermal therapy session:

- 5 After five minutes your blood pressure and pulse rate may begin to drop.
- 12 After twelve minutes your muscles will begin to relax and your body tissues become more flexible, which may aid in the release of toxins from your system.
- (15) After fifteen minutes many people find temporary relief from minor aches and pains.

Please note, if you have a medical condition or are pregnant, consult with your physician before starting any hydrotherapy program.

#### RELIEF OF TENSION & EVERYDAY ACHES & PAINS

To reduce tension, a water temperature of 94 to 96 degrees F (close to skin temperature) often will provide beneficial results. A higher temperature, such as between 102 and 104 degrees F, may work well to loosen tight muscles and reduce the pain of stress-related conditions such as backache.

#### HYDROTHERMAL THERAPY FOR A GOOD NIGHT'S SLEEP

Evening is one of the best times to soak in hot water. You will most likely find that a good soak before going to bed will make falling asleep easier and give you a deeper, more restful night's sleep.

#### HYDRO SYSTEMS' OPTIONS:

Hydro Heat 750 and Hydro Heat 1500
Enhance enjoyment of your whirlpool bathtub with an inline heater, which maintains the warm, relaxing temperature of your bath for as long as you desire through a built-in thermostat.
The inline heater is totally self-contained and is available in either 110-volt or 220-volt models.

#### IN-LINE HEATERS

The whirlpool bathtub In-Line Heater is an option that has been specifically designed to enhance enjoyment of your whirlpool bathtub. Once filled, the warm relaxing temperature of your whirlpool bath is constantly maintained by the built-in thermostat, for as long as you desire. The in-line heater is totally self-contained and is available in either 110 volt or 220 volt models.







Hydro Heat 1500

Hydro Heat 750

#### Hydro Heat Manifold

#### ENJOY AN AT HOME

## Personal Masseuse

#### BACK MASSEUSE

Back pain is the second most common reason people in the U. S. visit the doctor each year. Millions of people suffer needlessly from back pain. With Hydro Systems' Back Masseuse, you can reduce that nagging back pain and enjoy increased flexibility. We offer two unique back systems to accommodate any budget. Our manual system allows you to control water flow to the whirlpool system or the back masseuse and additionally it allows the blending of both. Our electrically controlled system allows you to set a "shiatsu" type massage that automatically turns the jets on and off to manipulate the muscles up and down your back. Both systems utilize six strategically located jets. Our Back Masseuse is designed to heighten the therapeutic effects of hydrotherapy.

#### **NECK MASSEUSE**

The Neck Masseuse is designed to increase circulation and relax muscle tension in the body's most vital passageway. Hydro massaging water directed onto the neck increases circulation, which relieves the very uncomfortable muscle tightening that comes from accumulated stress and poor circulation. Select the pulse level that best meets your needs: Level one for subtle and sleepy, level two for attention-getting and soothing, and level three for intense and maximum stress relief.

Enjoy your own masseuse in the comfort of your home and massage your aches and pains away.







### CHROMATHERAPY

#### THE EFFECT ON OUR MINDS & BODIES

#### WHAT IS CHROMATHERAPY & HOW DOES IT WORK?

Chromatherapy is the use of light to create changes in our mental and physical states. It's based on scientific research that shows color can greatly influence the condition of our emotions and health as well as causing reactions in our minds and bodies.

You already know how good it feels to walk outside on a warm, clear day. The sun recharges the batteries of your body's cells with life energy. Sunlight (white light) includes the spectral range of colors – red, orange, yellow, green, blue and violet – the same colors found in Hydro Systems' Chromatherapy LED lighting systems.

Experience watercolors of the mind and body.. and immerse yourself in a more complete, holistic bathing experience.

Designer Color Modes - Experience all ten designer color modes by turning the bathtub lights on and off to change lighting effects:

Slow Dance – Vibrant slow fade through all colors. Magenta – Rejuvenating glow of pink, blue & red.

Blue – Clear & brilliant, self assured & calming. Increases deep relaxation & helps the healing proces:

Red – Radiant & energizing. Stimulates the mind & invigorates the body.

White - Pure bright white

Sunburst – Yellow & orange swir

Green – Harmonious and balancing. Calms the nerves, relieves stress & centers the soul

Tidal Fade – Fade through blues & greens

Afterburner Fade – Fade through red, orange, pink, yellow & purple.

Color Burst – Energetic strobe through all colors.

#### STATE-OF-THE-ART TECHNOLOGY

Whether you want a mood-enhancing atmosphere, a romantic setting or a special bathroom effect, Hydro Systems' LED lighting environment will capture attention. This digitally controlled, multicolored lighting feature gives you a bathing experience limited only by your imagination.

#### INTERIOR LIGHTS

Includes two interior light lenses, located below the water line. These two independent light entry points allow the intense reproduction of the lighting effect you desire.

#### OPTIONAL MINI-SPOTS


Multiple Mini-Spots offer subtle points of colored light, creating the perfect setting and romantic look of LED lighting.



Interior Lights



Optional Mini-Spots





## HYDRO FUSION

#### SOAK THERAPY

#### BENEFITS OF HYDRO SOAK THERAPY

Nothing relaxes the body and mind like a long soak in hot water. With the pace you maintain daily, relaxation is key to keeping your life in balance. Treat yourself to a long hot soak and take the time to regenerate both physically and mentally. Soaking contributes to a brighter and healthier outlook, provides a haven from mental and physical stress and enhances the quality of your life every day.

#### AN ADVANCED ALL-IN-ONE CONTROL

The pleasures of soaking in hot water have been appreciated for centuries. And now, with the new Hydro Fusion feature from Hydro Systems, it has never been easier to enjoy the benefits of soaking in your own home. Simple and easy to install, Hydro Fusion is a pump and heating system all in one. It transforms virtually any soaking tub into a tranquil place of relaxation offering an endless supply of warm soothing water to prolong your bathing experience. Totally silent operation means no disruption of the bathing environment while the unit maintains the ideal temperature without constantly having to add hot water.

#### BATHE AS LONG AS YOU WANT

Hydro Fusion automatically senses the presence of water in the tub and activates a standby mode which allows the system to maintain a programmed water temperature. This feature added to any soaking or thermal air tub ensures you can get away, regenerate and recondition your spirit. This low voltage circulation heater is designed to operate with virtually no water movement and is operated with one touch of the sensor. Relax

and rejuvenate in a warm pool of pleasure that beckons you to settle in for a prolonged stay.



#### HYDRO FRAGRANCE

#### AROMATHERAPY TO SET THE MOOD

It is known that our sense of smell can have a significant impact on how we feel which is why aromatherapy is regaining popularity today as a healing art. The word aromatherapy combines the concepts of fragrance and treatment and has been used for thousands of years by Greek, Roman and Chinese natural healers to affect the whole person—mind, body, and spirit.


#### SOOTHING SCENTS FOR CONTENTMENT, RFI AXATION & FUI FILLMENT

Pleasant scents can boost relaxation and contribute to creating a desirable atmosphere. Imagine yourself sitting in a warm bath with the light fragrance of your choice working to create inner balance and harmony. Choose lavender to relax completely, peppermint to clear your head and energize your body, green tea to cleanse the senses, or chamomile to soothe and calm.

#### THE SANCTUARY OF THE BATH

Hydro Fragrance creates the most satisfying bathing experience possible. Simply insert a satchel of scented beads into the topside dispenser and you'll experience, the soft bouquet of your desired mood. The selected scent permeates the bath, intensifying emotions reflective of the scent chosen and creates a personal sanctuary to promote a sense of well-being.

## ARTICLES & INFORMATION



# THE BEST VALUE FOR YOUR HOME

One question asked of remodeling and general contractors when contemplating a bathroom renovation or new build is the timeless quandary: "Should we go with a tub or just a shower?"

#### A SMART INVESTMENT

Arguably, most experts agree that one's home is their greatest lifetime investment. Additionally, it is where one spends much of their time and enjoys not only it's functionality but also takes great pride in its attributes. When remodeling or building a new home, it is imperative to make intelligent choices, not just for personal use but also for future home value as well. The addition of a bathtub to the bathroom project can turn an initial investment of hundreds into a future reward of thousands, all the while providing an enjoyable benefit that is useful on a daily basis.

Adding or maintaining a bathtub in a secondary bath is also key, for a bathroom with a tub is considered a full bath, whereas those with only a shower are typically considered a ¾ bath. This factor is key when selling a home.

"When my buyers are looking for a home, there are typically 4 criteria in which we base our search. Those consistent 4 areas are: location, number of bedrooms and bathrooms, price and square footage" says Terri Bruno of Prudential Realty in Orange County, CA. Listing a house as 3 baths as opposed to 2 ½ or 2 ¾ provides a distinct advantage. Terri adds, "in my experience, homes that have a bathtub in the Master Bath sell for a for a higher dollar and quicker than those without a master tub."

#### SELL YOUR HOME FASTER

An additional point echoed in the sentiments of real estate agents around the country has to do with one very important aspect of the sale of a home. When it is time to sell ones home, getting the maximum return on the home is key, however getting more and selling faster are additional caveats that need to be considered. These views appear to be supported universally. "The value of a bathtub to a shower, especially in a master or downstairs bath is quantifiable. Sometimes buyers will not even look at a property if it does not have a bathtub. The increase in value easily

exceeds the cost", says Neal Weichel of ReMax of Los Angeles, CA.

Marketability and overall value are determined by differentiation from comps (comparable homes in the same area), as well as the basic home description and qualification of the comps in general. Investors will buy properties, remodel the bathrooms, and "turn" the home, making a profit by distinguishing the home from others in the neighborhood due to the added amenities. On the advice of realtors or due to market demands, many homeowners invest in a bathroom remodel in order to market and sell their homes.

#### SO WHY WAIT?

Basic logic asks the question: Why fix up the home and add niceties for the next owner? Why not enjoy the benefits while residing in the home as well as reaping the benefits when eventually selling?

All facts and testimonials support the same view: when making decisions on a project, the addition of a bathtub is a sure way to create the maximum return on the bathroom investment. Additionally the tub can be used and enjoyed. One of the few areas in one's life where "you can have your cake and eat it too!"





## Spa Experience

#### BENEFIT FROM THERAPEUTIC RECIPES

Whether you want to relax in a stress relieving bath, soothe your skin in a creamy milk bath, or create excitement with a romantic blend, bath enhancements are limited only by your imagination.

In order to avoid damage to your Hydro Systems tub do not add solid ingredients to your bath. You may make a small pouch out of muslin or cheesecloth and fill it with your recipe ingredients if necessary.

While Hydro Systems believes in the therapeutic benefits of these recipes, please consult with your personal physician to ensure the ingredients will not cause any harmful side-effects to you specifically. Any use of these recipes should be followed by an immediate flushing of your Whirlpool and/or Thermal Air System. For specific flushing instructions please refer to our website or the installation/user manual included with your bathtub.



#### DE-STRESS BATH

- 2 cups sea salt
- 3 drops lavender essential oil
- 3 drops sandalwood essential oil
- 3 drops rosewood essential oil

Mix oils with salt and store in a decorative glass or screw top container. To use, simply add a handful to your bath. Be sure to use all-natural essential oils, not synthetic or perfume oils which may contain petroleum products and can be toxic.

#### **DETOX BATH**

- 1 cup sea salt
- 2 cups baking soda
- 1 cup Epsom salt
- $1\ {\sf to}\ 2\ {\sf tablespoons}\ {\sf glycerin}\ {\sf per}\ {\sf bath}$

Combine sea salt, baking soda and Epsom salt in a bowl. Stir to blend. Pour 1/4 cup into bath while tub is filing. Add glycerin to keep your skin from drying out and essential oils of choice. Store in a glass screw-top container.

#### REFRESHING MINT BATH

4-6 drops essential oil of mint, peppermint, spearmint or lemon balm

Fill bath with cool water. Add essential oil. Relax in tub to cool off on a hot summer day. Note: Do not use pennyroyal, also a member of the mint family, in the bath.

#### SKIN SOFTENING MILK BATH

- 1 cup buttermilk
- 3 tablespoons Epsom salt
- 1/2 tablespoon olive oil
- 3 drops lavender essential oil

Combine ingredients and pour into stream of warm water as tub fills. Soak in tub for 15 minutes.

#### ROMANCE BATH

2 tablespoons fresh rose petals (1 tbsp. dried) 2 tablespoons fresh comfrey (1 tbsp. dried)

2 tablespoons fresh elderflowers (1 tbsp. dried)

2 cups boiling water

Place the herbs in a 1 pint jar. Pour boiling water over the herbs and steep covered for 20 minutes to 4 hours. Strain the liquid for use in the bath. Add the 2 cups herbal tea to a tub half full of warm water. Relax in the tub for 10 to 20 min. You will emerge feeling radiant and alive in your senses.

## Which Therapy

#### IS RIGHT FOR YOU?

Relax... immerse yourself in the ultimate calming and comforting bathing experience... with hydrotherapy... the therapeutic use of water to heal and soothe aches and pains.

When you choose hydrotherapy, you'll tap into an approach for water healing that's been around for centuries... even used by the ancient Egyptian, Greek and Roman civilizations.

Here's why the use of hydrotherapy provides you with so many benefits:

BUOYANCY: Being in water reduces body weight by 90% and relieves pressure on sore joints and muscles. The feeling of weightlessness also brings a sense of peace and relaxation.

HYDROSTATIC PRESSURE: Focused whirlpool jets provide a massaging action, which combined with weightlessness relaxes tight muscles and releases natural pain killers (called endorphins) into your system.

WATER TEMPERATURE: Hot water raises your body temperature and causes blood vessels to dilate. This increases circulation, which can speed up your body's natural healing process.

There are four types of Hydrotherapy, each one producing different results:

#### HYDROSOAK THERAPY

Submerge yourself in warm water, making your skin feel softer, helping your pores eliminate toxins, improving circulation and promoting natural healing and relaxation.

#### WHIRLPOOL HYDROTHERAPY

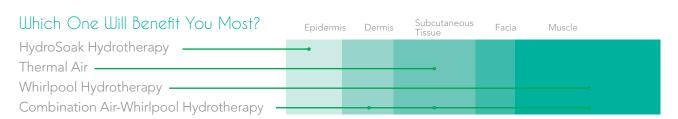
Let powerful, massaging jets provide you with a deep, invigorating massage to relax tight muscles, rejuvenate muscular tissue and release your body's natural pain killers.

#### THERMAL AIR HYDROTHERAPY

Wash away stress and fatigue as thousands of tiny bubbles engulf your body in a warm, soothing therapeutic massage from the top of your neck to the soles of your feet.

#### COMBINATION HYDROTHERAPY

Create your own unique hydrotherapy environment that promotes maximum relaxation and allows your body to receive even deeper therapeutic benefits by combining our Whirlpool and Thermal Air therapies. It's great whether you want a relaxing bath to wind down your busy day or an invigorating high-intensity massage to prepare for the day ahead.



# CUSTOM SHOWER OR THERAPY TUB -

HOW DO I CHOOSE?

Everyone agrees, if your budget allows, having both is ideal – but what if you need to choose?

#### OH, THE POSSIBILITIES!

Today's shower systems are varied: from ceiling heads to body spraying jets to temperature controlled valving – the shower possibilities available are incredible. And today's Therapy Bathtub options have an abundance of choices as well; Air and Whirlpool Therapies, pillows with neck massaging jets, shiatsu back massage, lighting environments, fragrance, on and on.

If you have to choose between standing in a therapy shower or laying in a therapy tub, which one will provide the greatest therapeutic benefit?

#### A BETTER WAY TO RELAX

If a choice has to be made, a bathtub wins hands down for therapeutic benefits due to the simple fact that you can lay down and truly relax. A



shower requires you to stand and standing alone requires virtually every muscle in the body to be engaged to keep your balance. If you add the need to provide resistance from the pushing of the body jets, additional effort is needed and muscle engagement is increased. A bathtub allows you to let go, disengage muscles and allow the therapy to have a deeper, longer lasting effect. It makes perfect sense when you consider comparing the experience to a massage at the spa.

Have you ever received a massage standing up? Laying down is the ultimate relaxation position for the body. By the way, have you ever slept standing up? Okay, now I am just being silly – but I think the point is easy to prove with those basic examples.

#### HUGE WATER SAVINGS

There is another advantage that is important as we try to conserve our resources – water usage. Many of those shower systems require shower valving with increased water volume to operate. The typical shower valve for that type of system will pump out an incredible 15-18 gallons a minute.

A 15 minute shower could use a whopping 270 gallons of water! Whereas a typical oversized bathtub holds about 70-80 gallons empty, with a water displacement of the average person being about 30 gallons, you are down to 40-50 gallons and your relaxation session will go for much longer than 15 minutes. Next time you decide to watch a movie and unwind, feel free to lay down and enjoy, standing in front of the TV just won't do it. (Sorry – I couldn't resist!)



#### HOW MUCH TUB

## CAN YOU AFFORD?

How much tub can I afford? This is a question that everyone asks at one point in the design process. In making such an assessment, there are several facets that need to be explored in order to make the most educated and thorough decision. There are several key points that need to be considered and, just like with any other long term decision to be made, all available options need to be considered.

#### OVERALL DESIGN

When remodeling your bath the biggest key is to take advantage of your design options. For many homeowners, remodeling their bath is high on the priority list. So do you simply put in a new version of what you have, or do you make this a dual purpose sanctuary? For many, the thought of a sanctuary bath seems beyond reach, however it is actually closer to reality than you might think. The bathtub is the centerpiece of creating that escape. Today's bathtubs come in every size and shape imaginable. In addition to being a bathtub, there is an opportunity to make it so much more. The following are some of the options available on a bathtub:

#### HYDROTHERAPY

From a physical massage standpoint, there are an abundance of choices. There is an Air System that engulfs your body with thousands of tiny air bubbles, stimulating circulation and providing a gentle massage. This system has multiple speeds and a wave mode that constantly varies the intensity. The traditional whirlpool bath provides a more intense, deep massage to specific pressure points in the body. Over the years, this system has evolved into pillows with integral neck massaging jets and "shiatsu type" back massaging jets that can sequence up and down your back.

#### CHROMATHERAPY

Light therapy in which programmable lighting sequences are employed to help stimulate specific responses from the brain. The spectrum varies from a warm and vibrant pattern to stimulate and awaken your senses to cool calming colors to help you relax. Chromatherapy also creates a serene ambiance in the entire room, for the light radiates from the water and creates a surreal environment.







#### AROMATHERAPY

Integral fragrance injection is also gaining pace as a most requested option. This is a no mess, no hassle option to provide therapy through your sense of smell using fragrance as your therapist. Whether injected with lavender to help slowly provide tranquility and relaxation or maybe eucalyptus to help ease a cold or congestion. The key being that the more senses you engage the more complete the experience. Having a luxury bathtub will allow many expenses to be offset simply by the fact that, with the use of the bath, secondary or incidental costs will be mitigated.

Maybe it's going to the spa to get a massage, or the club for a soak in the whirlpool. Do not forget any travel time and stress related to going to and from such activities. Basically, for what we justify as luxury expenses each year, we could put a bathtub sanctuary in our own home. This sanctuary has the potential to be a weekly or daily retreat, not just a few times a year. No scheduling or driving to the Spa: it's right there in the privacy of your own home. Have you ever gone and got an incredible massage, only to have to drive home, fight traffic and, in the end, it proves to be a very temporary benefit?

Imagine this... you are sore and want a good nights sleep. You could draw your bathwater in 5 minutes, get in the bath and let your preferred therapy system slowly relax your body in complete privacy, then simply towel off and crawl into bed for a blissful night's sleep. No medication or sleep aids, just natural self healing therapy right in your own home.

Of course, once you've made this investment in yourself, subsequently you have also made an investment in your home, creating a better resale value and an emotional tool to attract buyers. So while it may not be in your initial "bathroom" budget, adding to the overall quality and wellness in your life is easy to justify.

It is easy to see that adding some or all of these features to a bathtub could create a daily escape within the convenience of your own home. So back to the question – how much do I have to invest to get this personal sanctuary in the comforts of my own home? A basic Air or Whirlpool system can be added to many tubs for around \$750-\$1500, with more custom and top shelf systems coming in a few dollars higher.

When considering the overall budget for a bathroom project, one may ask: Can I justify the expense? In making the decision, consider two key concepts. Primarily, this is an investment, really, in yourself and a daily pampering.

The upfront cost pays dividends every time you take a relaxing soak or invigorating therapeutic bath.

Additionally, this is an investment that will see returns when selling the house. Very few investments these days afford both personal benefits as well as a return on the investment in the future.



#### HYDRO SYSTEMS

Family Owned And Operated Since 1978

29132 Avenue Paine. Valencia, CA, 91355 661.775.0686 | hydrosystem.com

Follow us on:

Facebook.com/HydroSystemsInc
Twitter.com/HydroSystemsInc
Pinterest.com/HydroSystems
Linkedin.com/company/hydro-systems-inc



